

ARAUCO at a glance

As of September 2020 LTM

Shareholder Structure

Angelini Group

74.70%

Antar Chile

60.82%

Empresas Copec

99.98%

arauco

Credit Ratings

EBITDA Margin

Net Debt/EBITDA

International Scale		National Scale	
Fitch Ratings	BBB (Negative)	Fitch Ratings	AA- (Negative)
S&P	BBB- (Negative)	Feller Rate	AA
Moody's	Baa3 (Stable)		(Stable)
Financial highlights In US\$ million			
EBITDA	902	Net Income	-142

20%

5.4x

CAPEX

Revenues

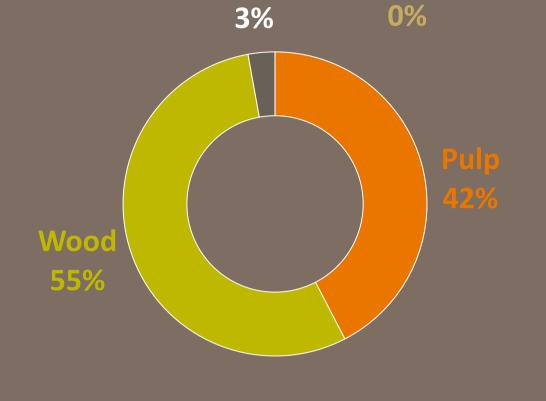


1,718

4,582

DIVERSIFIED SALES AROUND THE WORLD

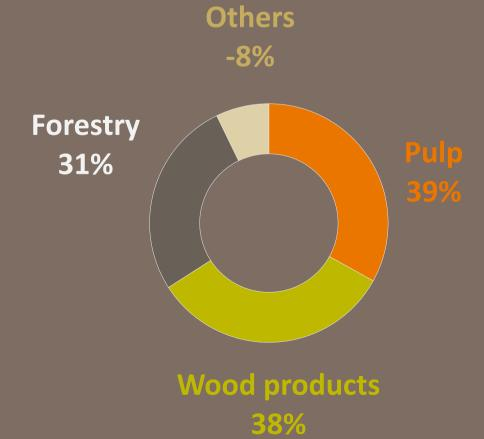
Revenues MUS\$4,582



Forestry

Others

Adjusted EBITDA MUS\$902



REVENUE BY REGION

As of December 2019



Asia and Oceanía



24%Central and
South America



32%
North America



8% Europe



THREE STRATEGIC BUSINESS SEGMENTS

	Forestry	Pulp	Wood products	
			Panels	Solid Wood
			2 Mills	7 Sawmills: 2,646 th. m³
	697 th. Ha ⁽¹⁾	5 Mills 2,857 th. t	MDF: 515 th. m ³ PB: 340 th. m ³	Plywood ⁽⁵⁾ : 710 th. M ³ 4 Rem. Facilities
	133 th. Ha ⁽¹⁾	1 Mill 350 th. t	2 Mills MDF: 300 th. m³ PB: 260 th. m³	1 Sawmill: 318 th. m³ 1 Rem. Facility
	130 th. Ha ⁽¹⁾		4 Mills MDF: 1,530 th. m³ PB: 720 th. m³	
	79 th. Ha ^{(1) (2)}	1 Mill 710 th. t ⁽²⁾		
			10 Mills ⁽⁶⁾ MDF: 1,470 th. m³ PB: 2,104 th. m³	
			2 Mills MDF: 250 th. m ³ PB: 339 th. m ³	
			10 Mills ⁽³⁾⁽⁴⁾ PB: 1,165 th. m ³ MDF: 741 th. m ³ OSB: 258 th. m ³	1 Sawmill ⁽³⁾ : 25 th. m ³
Total	1.0 million ha	3.9 million t	10.0 million m ³	3.7 million m ³

Complementary energy operations

10 Power Plants 606 MW Surplus: 219 MW

2 Power Plants 82 MW Surplus: 8 MW



1 Power Plant 91 MW ⁽²⁾ Surplus: 50 MW







779 MW





As of December 2019

⁽¹⁾ Considers hectares planted, in thousands

⁽²⁾ Considers 50% of Montes del Plata

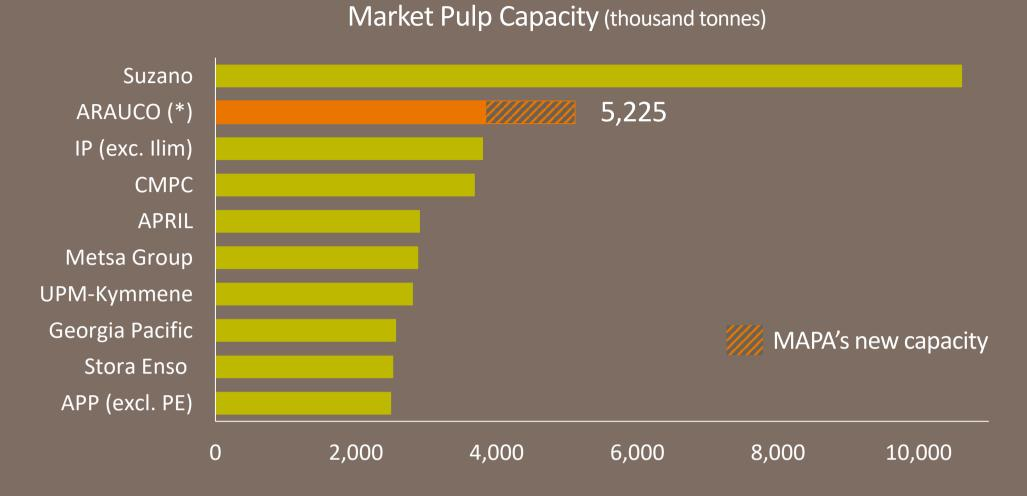
⁽³⁾ Considers 50% of Sonae Arauco

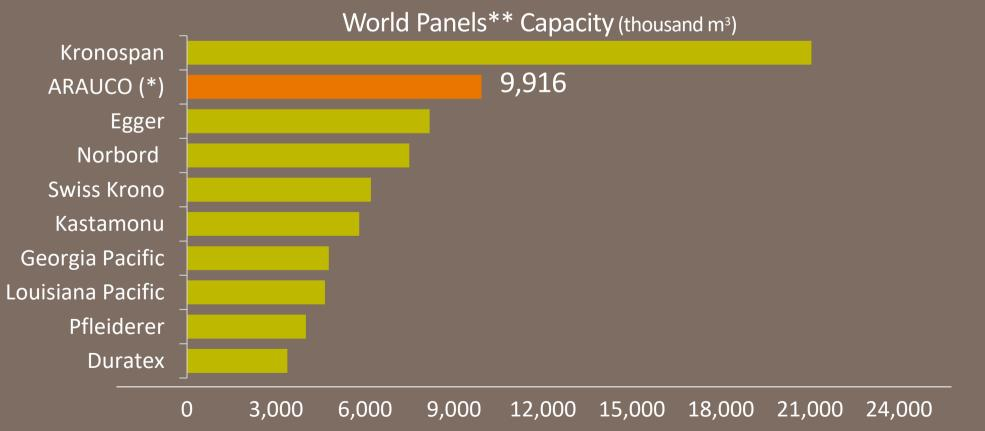
⁽⁶⁾As of the date of publication of this report, 2 MDF mills are shut down. Also, PB lines of three different mills are also shut down.

WE ARE A MAIN PLAYER IN THE GLOBAL MARKET

In market pulp capacity in the world

In Panels capacity in the world





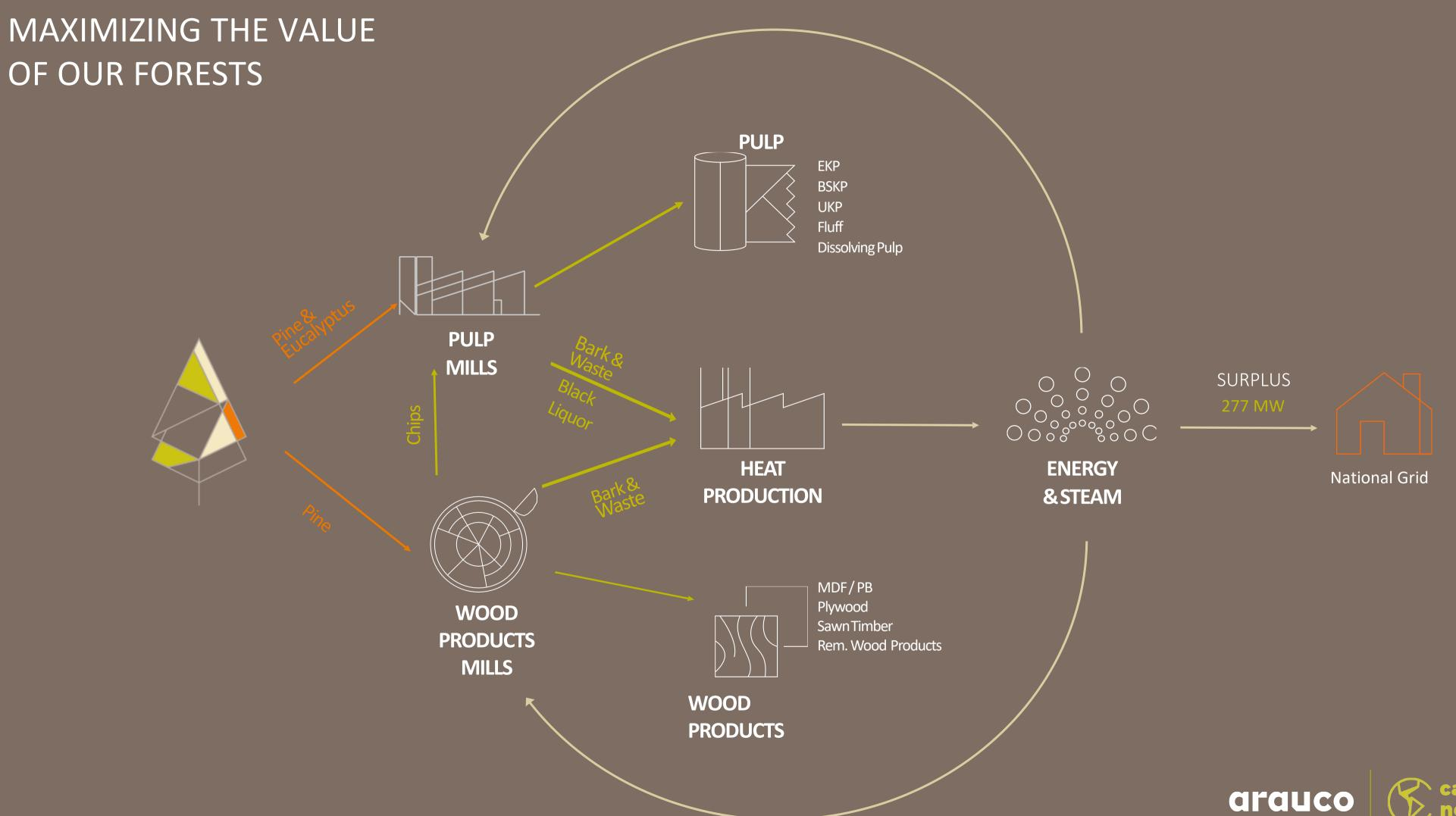
World market pulp and panel competitors capacity as of December 2019



^{*}Arauco capacity includes 50% of Montes del Plata, 50% Sonae Arauco, and MAPA Project, as of December 2019

^{**}Panels refers to Composite Panels, which corresponds to MDF, PB and OSB.

Source: Hawkins Wright, Public fillings, Arauco estimations and Company information and fillings



BUSINESS SEGMENTS









FORESTRY BUSINESS



Planting and harvesting

79 th.

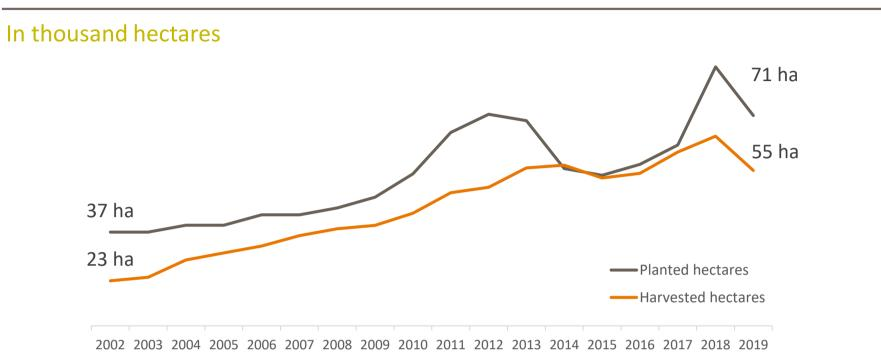
94 th.

19 th.

133 th.

Others: 20 th.

Euca:



1.8 million (*)

hectares owned





1.0 million

hectares planted



667 th. of Pine

349 th. of Euca

22 th. Others



Hectares Planted Pine: **70 th.** Euca: **60 th.** Others: 0.2 th. 130 th. Euca: **78 th.** 0.1 th. Pine: Others: 0.4 th.

503 th. Pine: 192 th. Euca: Others:

2 th. 697 th.

Environmental Certifications

Our forests plantations have international certification in Forestry Management and Chain of Custody

For detailed information about each certification, you can visit our web site www.arauco.com





FORESTRY BUSINESS

Bioforest research and development

Bioforest was formed in 1990 by Arauco and one of the achievements has been the increase in the plantation yields by 40%

5 Highly trained researchers

work in order to develop and apply the best technologies, maximizing the forestry and industrial resources.





- Bioforest has a wide participation in local and international organizations that are leaders in the forestry-industrial scientific knowledge
- In addition, Bioforest aims to fulfill the environmental objectives for the protection and conservation of biodiversity present in our native forests

PULP BUSINESS

Pulp Sales MUS \$1,842

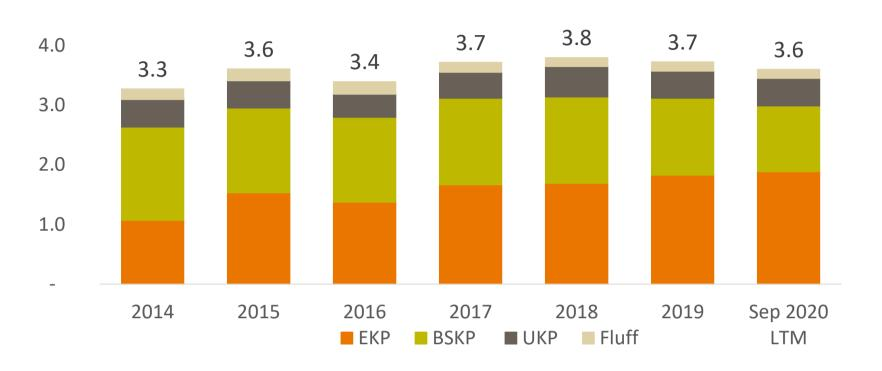
Does not include energy sales
As of September 2020 LTM



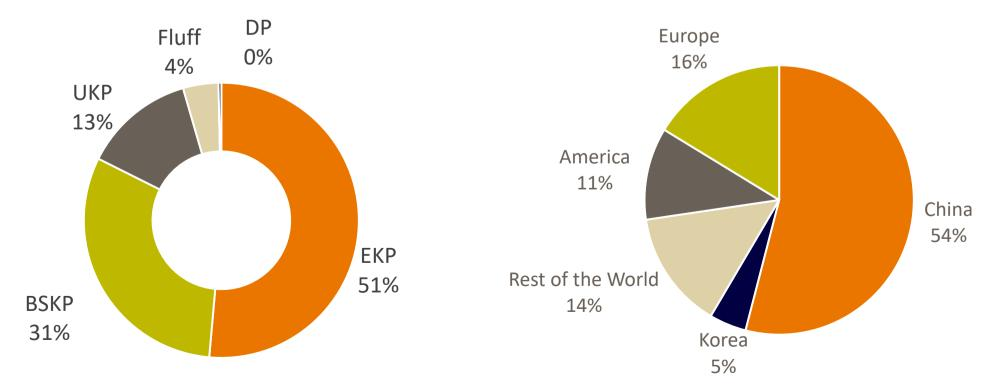
- (1) Eucalyptus Kraft Pulp
- (2) Bleached Softwood Kraft Pulp
- (3) Unbleached Kraft Pulp
- (4) Dissolving Pulp

Production

million tonnes



Sales volume: 3.6 million tonnes







PULP BUSINESS OUR MILLS

in thousand tonnes

As of September 2020

LICANCEL

160 UKP

CONSTITUCION 355 UKP

MAPA PROJECT (2021) **NEW LINE 3** 1,560 EKP

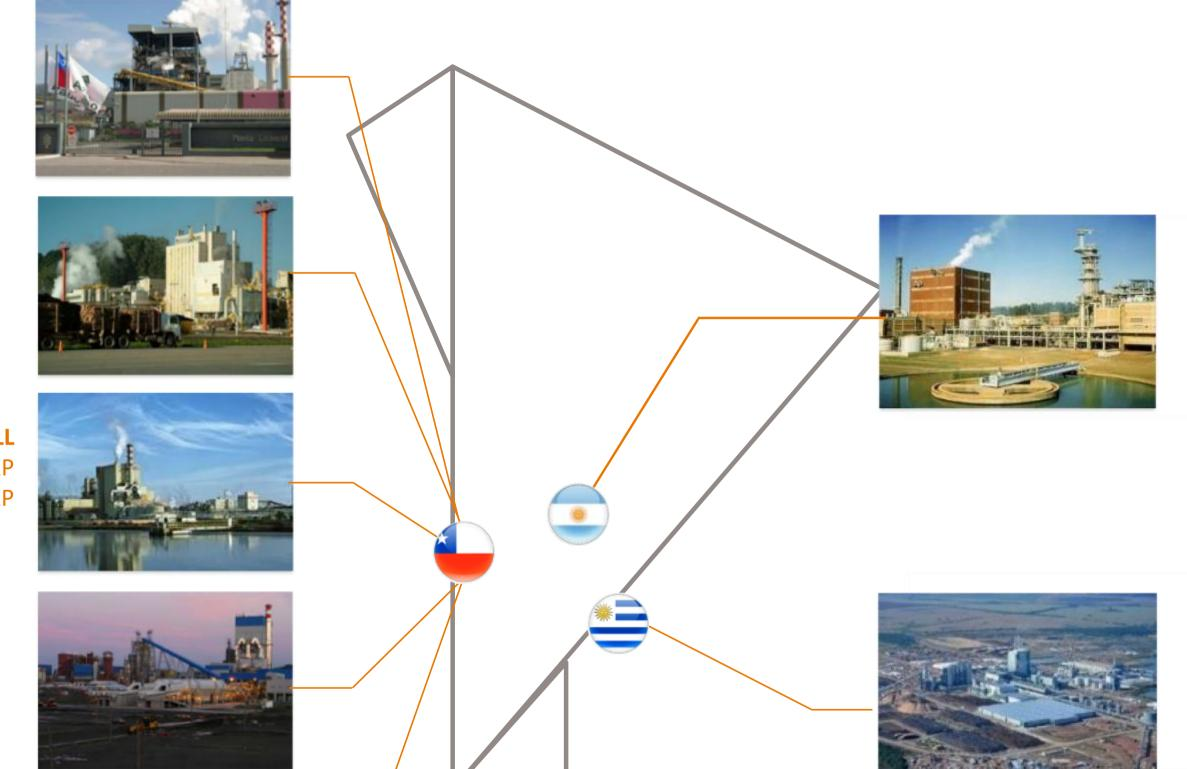
Line 1 will be shut down upon completion.

ARAUCO MILL LINE 1: 290 EKP

LINE 2: 510 BSKP

NUEVA ALDEA 520 EKP **520 BSKP**

> **VALDIVIA** 502 DP



ALTO PARANA 350 BSKP & Fluff Swing mill

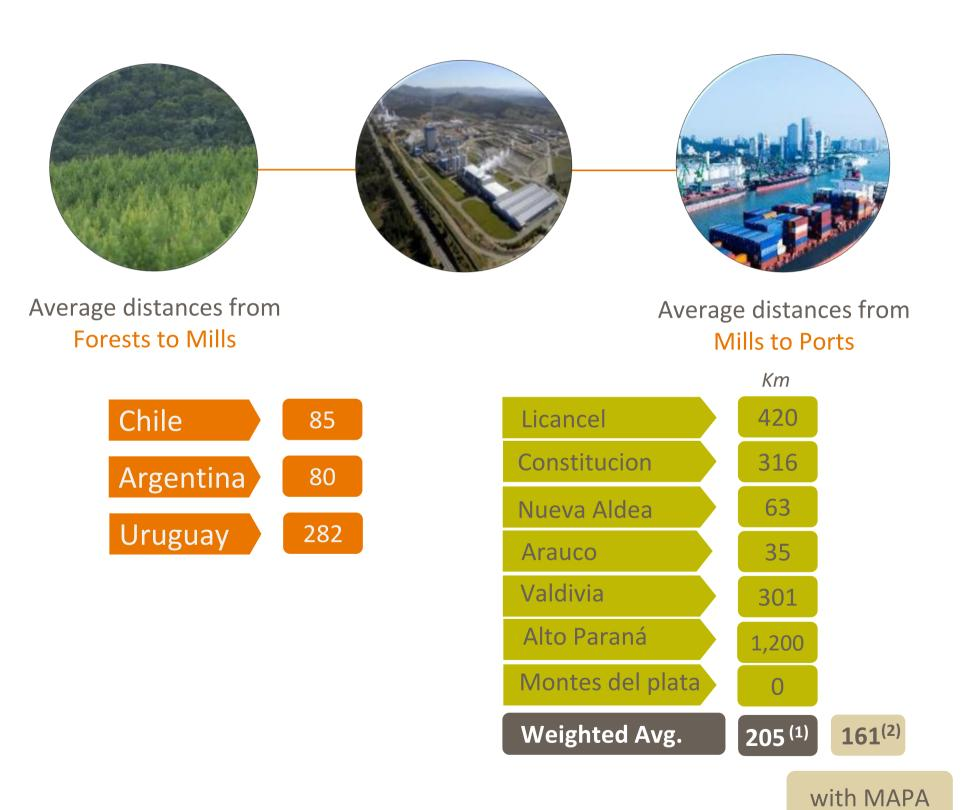






PULP BUSINESSCOMPETITIVE ADVANTAGES

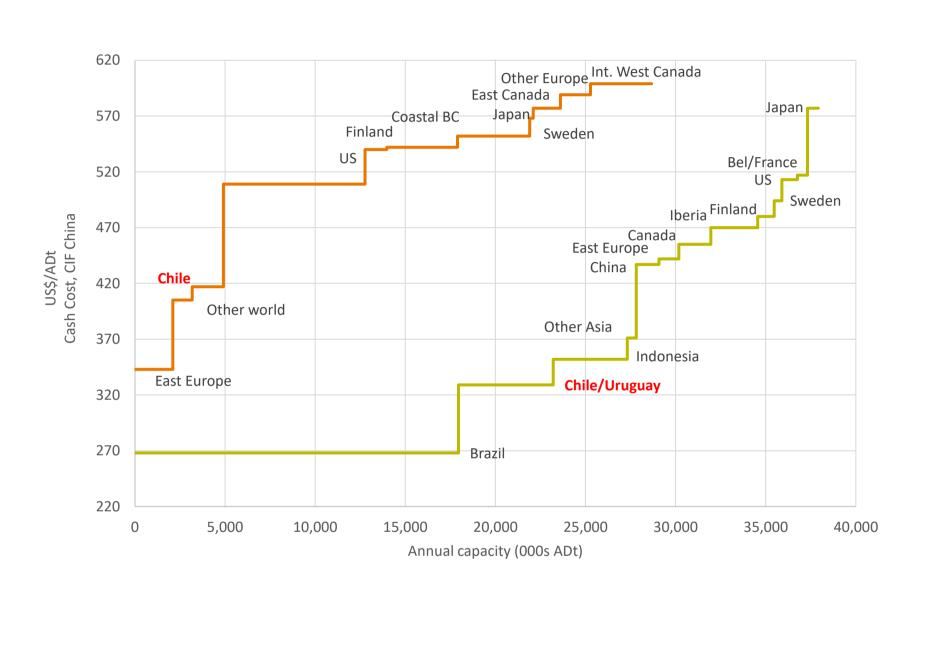
1. Logistic Efficiency



Source: ARAUCO, as of December 2019

- (1) Calculated using sales volume for 2019
- (2) Calculated including sales volume from ARAUCO's Line 3 expected capacity and assuming Line 1's shutdown

2. Cost Advantages



BHKP

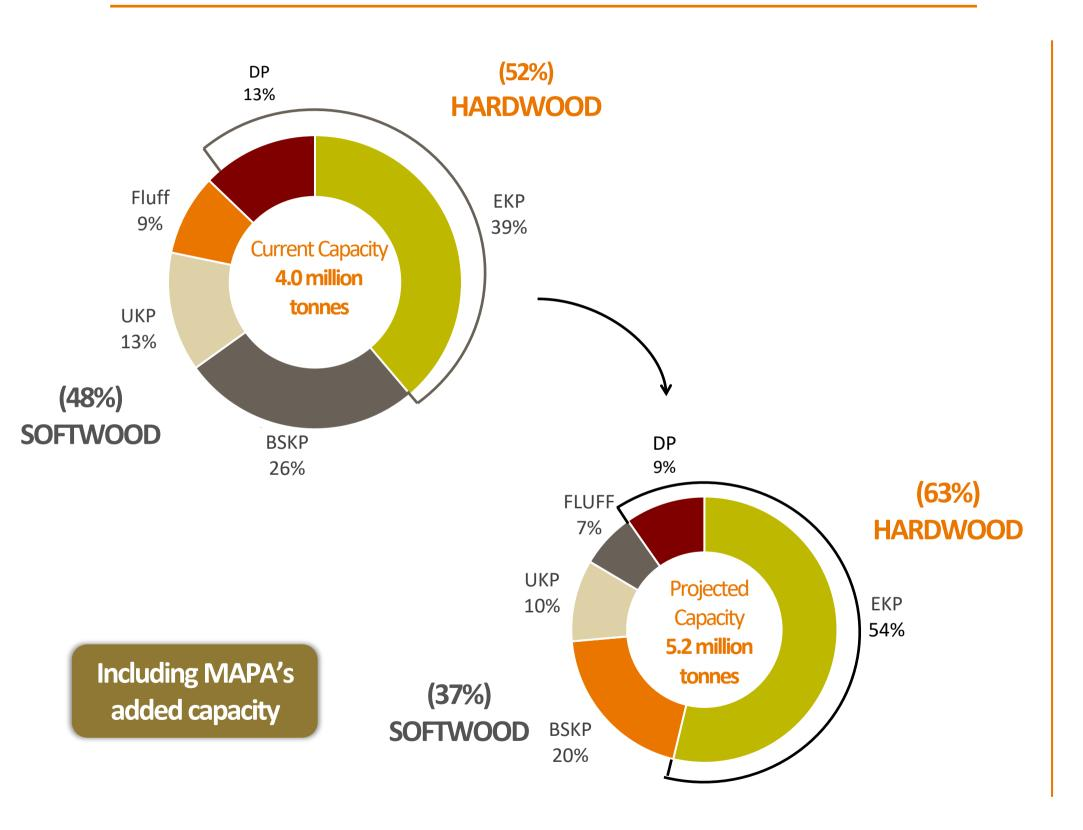
Source: Hawkins Wright, as of December 2020 Other world includes Argentina, China and Oceania.

BSKP

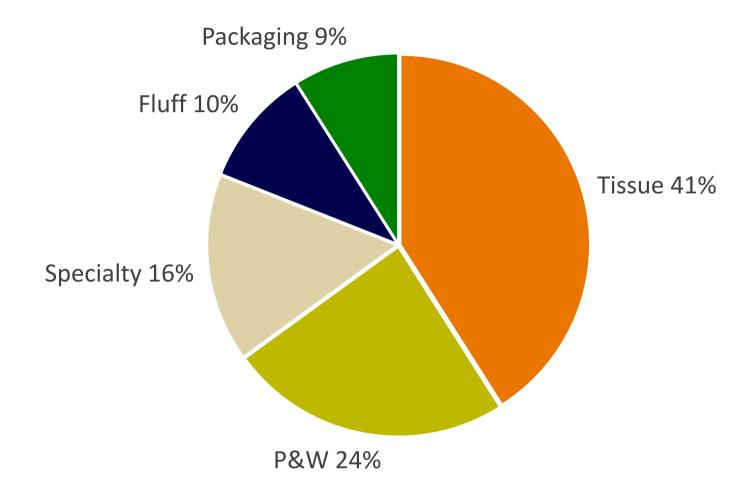


PULP BUSINESS COMPETITIVE ADVANTAGES

3. Product Diversification



BCP shipment by end-use, 2021 estimate (2)



(2) Source: Hawkins Wright, as of December 2020

BCP: Bleached Chemical Pulp, which includes all bleached kraft pulp (and not unbleached) and sulphite pulp

Source: ARAUCO, as of September 2020

(1)Dissolving Pulp

The Valdivia mill will keep the ability to switch from producing dissolving pulp to paper grade (EKP).



WOOD PRODUCTS BUSINESS

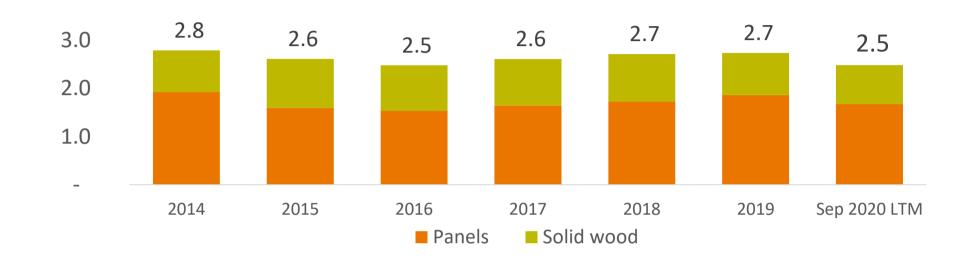
Revenues MUS \$2,492

Does not include energy sales

As of September 2020 LTM

Sales evolution

US\$ billion



Subdivisions

PANELS









SOLID WOOD





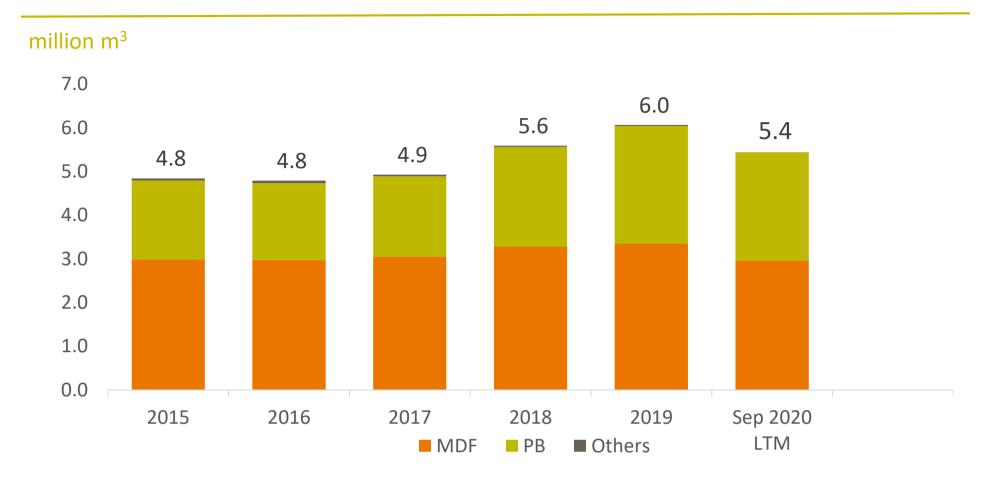
WOOD PRODUCTS BUSINESS: PANELS

Panels Sales MUS \$1,672

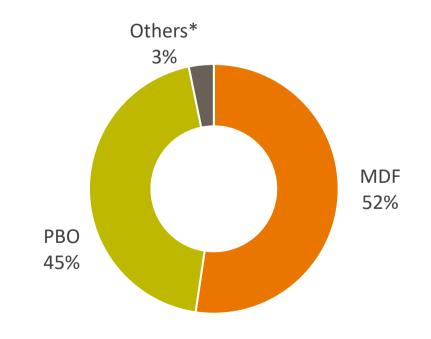
Does not include energy sales

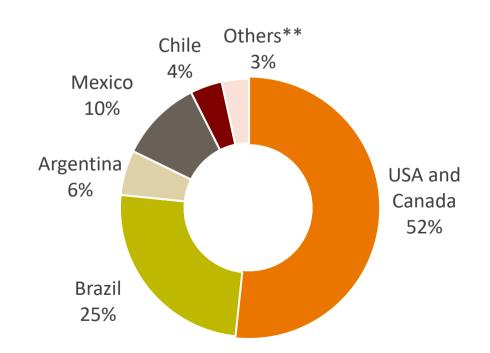
As of September 2020 LTM

Production



Sales volume: 5.6 million m³





As of September 2020 LTM

Does not include Sonae Arauco volumes

*OSB, HB, Retail and Composite panels

** EMEA, Asia, Oceania and Rest of Latam





WOOD PRODUCTS BUSINESS: **SOLID WOOD**

Solid Wood Sales MUS \$820

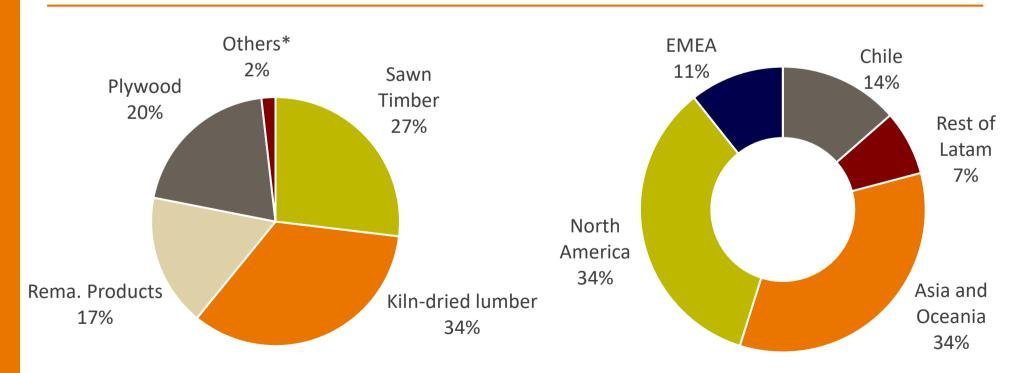
Does not include energy sales

As of September 2020 LTM

Production



Sales volume: 2.6 million m³



As of September 2020 LTM

Does not include Sonae Arauco volumes

* Pallets





ENERGY BUSINESS

Revenues MUS \$61

As of September 2020 LTM

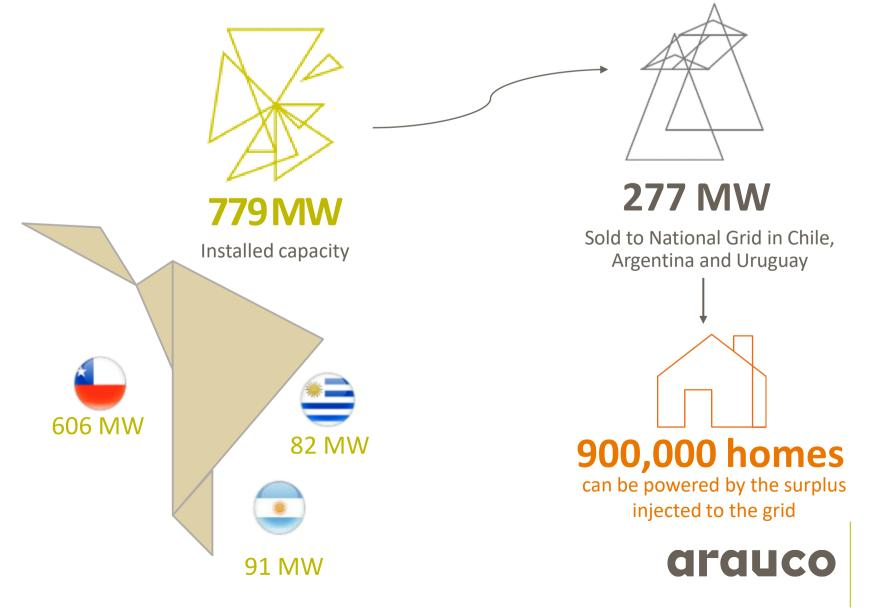
Highlights

Arauco generates renewable energy from forestry biomass and uses it in the production processes.

In Chile, Argentina and Uruguay, we are self-sufficient in net electricity consumption and we sell the surplus to the local grid.

5 cogeneration plants in Chile and 1 plant in Uruguay are registered under the Kyoto Protocol Clean Development Mechanism (CDM).

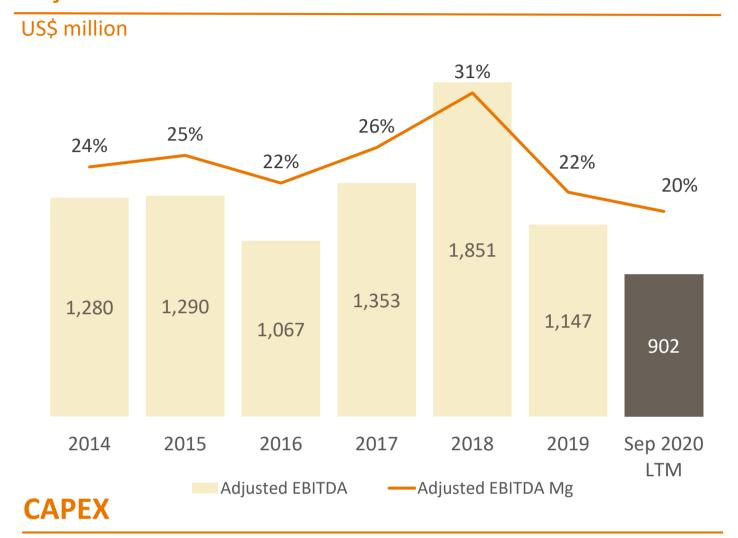
We expect MAPA will generate an additional surplus of 142MW available for the national grid.



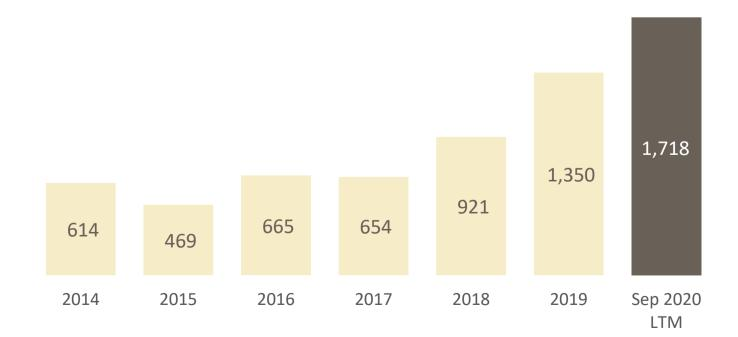


MAIN FIGURES

Adjusted **EBITDA**

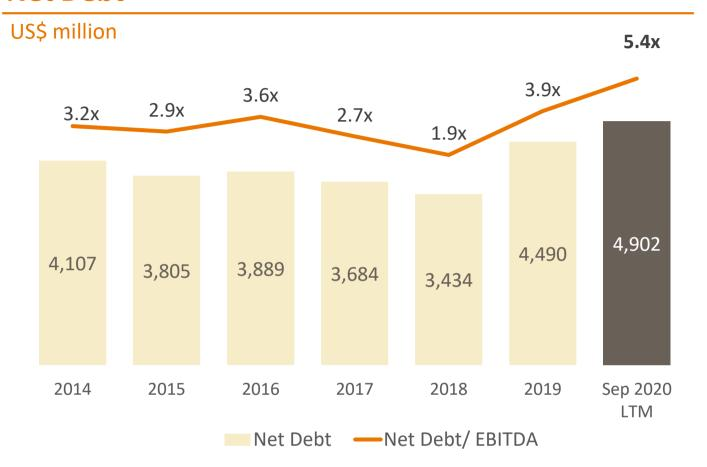


US\$ million



As of September2020 (*) UF or "Unidad de Fomento" is a Chilean inflation-indexed currency

Net Debt



Debt Breakdown

by Instrument by Currency Leasing 4% Banks 20% UF (*) swapped to U.S. Dollar 18% U.S. Dollar 72%





MAPA NEW PULP LINE AT ARAUCO MILL & COGENERATION PLANT

Modernization and Expansion of the Arauco Mill (MAPA) consists in the construction of a third pulp line of 1.56 million tonnes of short fiber production capacity.



The investment for this project is approximately **US\$ 2,350 million**.

The Project also considers the shut down of Arauco's line 1 of **290 th. tonnes** of short fiber pulp once the new line (line 3) is operating, and the construction of a cogeneration plant that we expect will generate a surplus of 142 MW to be made available for the national grid.



It is expected that the new line will start its operations by the beginning of the fourth quarter of 2021, increasing ARAUCO's total pulp production capacity to more than **5 million tonnes**.



MAPA PROJECT TIMELINE



July 2018

The Board of Directors approved the MAPA Project.

February 2019

Earth-moving works start.



May 2019

Contracts awarded for construction companies, totaling approximately US\$ 680 million.



End of January 2021:

75% progress

Main equipment and parts on-site and construction continues.

April 2011

Arauco's first environmental studies for MAPA Project.

October 2018

Arauco signed main equipment contracts with Andritz and Valmet



April 2019

On April 1st, 2019, Arauco signed an ECA* agreement for a total of Eur 555 million. This financing is mainly associated with the suppliers contracts signed on October 2018.

2021

The new Line 3 is expected to start operating by the beginning of the fourth quarter 2021, while Line 1 is shutdown.





SUSTAINABILITY












SUSTAINABILITY STRATEGY

Combining science, innovation and technology with the goal of unlocking the full potential of our plantations.

Developing high standard, quality-oriented products that always aim to be the superior choice for our customers.



Responsibly managing our operations using best-in-class environmental practices and promoting the safety of ARAUCO's workers.



Being a virtuous actor in the areas where we maintain operations to become an active agent for their social and economic development.




Towards a Bioeconomy

With products that come from responsible management of natural and renewable resources

IN FACING THE
CHALLENGES FOR A
MORE SUSTAINABLE
WORLD, WE ARE
NOT NEUTRAL

ARAUCO, THE WORLD'S FIRST CARBON NEUTRAL FORESTRY COMPANY

A SIGNIFICANT AND REAL
CONTRIBUTION TO FIGHT THE
CLIMATE CRISIS







WHAT WAS MEASURED?

CAPTURES BY FOREST
PLANTATIONS AND
CARBON STORED IN
PRODUCTS



CAPTURES BY NATIVE

FORESTS


GREATER IN
ABSOLUTE

ARAUCO'S CARBON FOOTPRINT



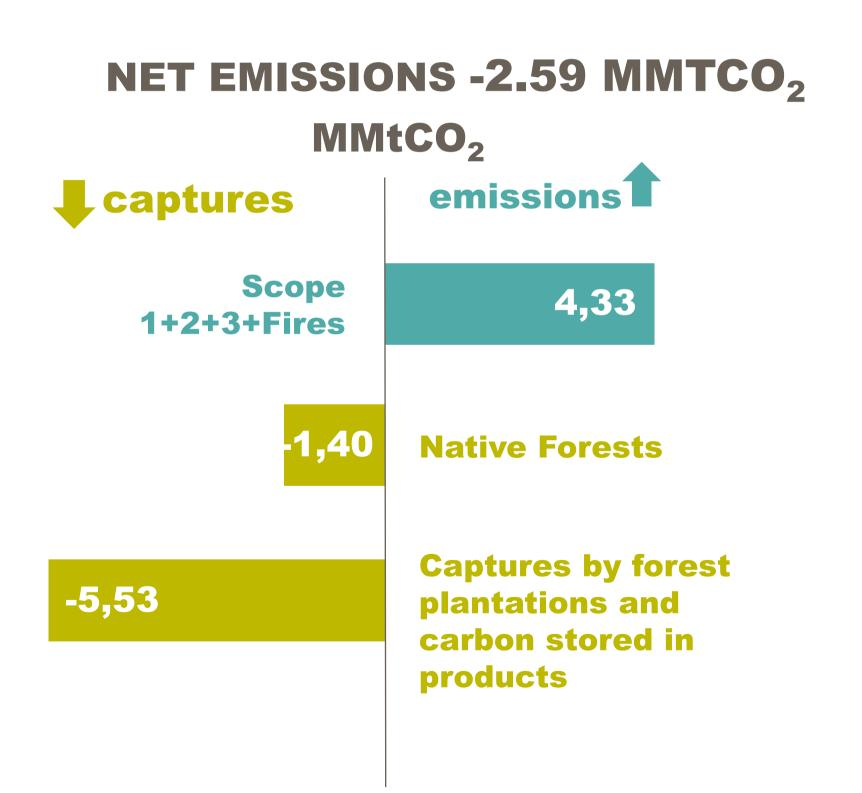
TERMS

EMISSIONS FROM FIRES



CARBON NEUTRAL 2020

ARAUCO achieved neutrality in 2018, generating a surplus of 2,599,753 tons of CO2e.







Deloitte.

Deloitte officially validated our carbon neutrality for 2018 (Method applied in accordance with the Deloitte Neutrality Protocol guidelines)



Price Waterhouse Coopers audited the entire estimation process of captures and storage in forestry products

ARAUCO is the first company to successfully apply this protocol

The goal is to be able to expand the use of this protocol which may be applied to other firms and industries



SUSTAINABILITY STRATEGY

Around

We maintain and protect,



US\$56 million

Areas of High Biological

Conservation Value

Invested during 2019 in environmental projects Areas of High Social, Cultural or Religious Conservation Value

communes

In alignment with the UN



13 CLIMATE ACTION

















programs with communities

over

more than 70,000 direct beneficiaries





