

ARAUCO at a glance

As of March 2021 LTM

Shareholder Structure

Angelini Group

74.70%

Antar Chile

60.82%

Empresas Copec

99.98%

arauco

Credit Ratings

International Scale		National Scale	
Fitch Ratings	BBB (Stable*)	Fitch Ratings	AA* (Stable*)
S&P	BBB- (Stable)	Feller Rate	AA
Moody's	Baa3 (Stable)		(Stable)

^{*}On July 2021, Fitch Ratings upgraded our National Scale Rating From AA- to AA, and our Outlook from Negative to Stable.

Financial highlights

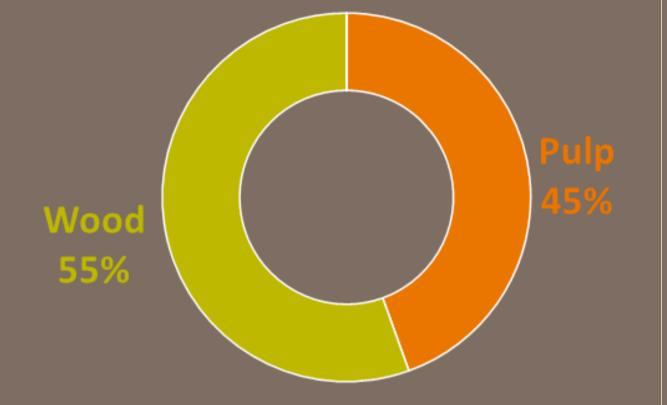
In US\$ million

EBITDA	1,262	Net Income	157
EBITDA Margin	25%	CAPEX	1,587
Net Debt/EBITDA	4.0x	Revenues	4,952

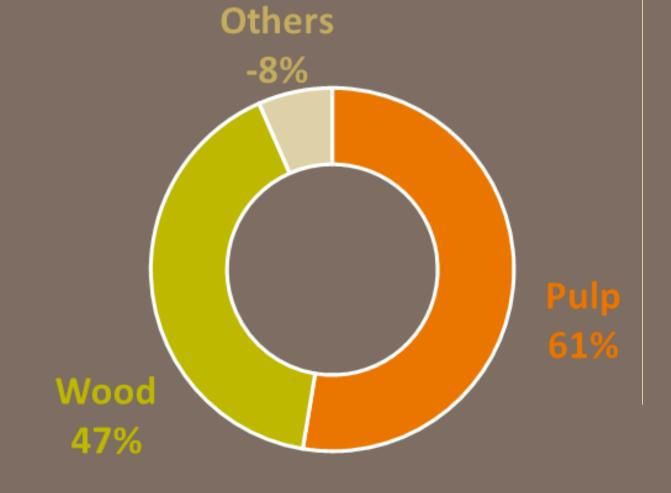


DIVERSIFIED SALES AROUND THE WORLD

Kevenues MUS\$4,952



Adjusted EBITDA MUS\$1,262



REVENUES BY REGION

As of December 2020



34%
North America



24%Central and
South America



Asia and Oceanía



6% Europe



As of March 2021 LTM

TWO STRATEGIC BUSINESS SEGMENTS

	Pulp		Wood products	
	Forest Plantations	. Mills	Panels	Solid Wood
	698 th. Ha ⁽¹⁾	5 Mills 2,905 th. t	2 Mills MDF: 500 th. m ³ PB: 340 th. m ³	7 Sawmills: 2,646 th. m ³ Plywood ⁽⁵⁾ : 710 th. M ³ 4 Rem. Facilities
	131 th. Ha ⁽¹⁾	1 Mill 350 th. t	2 Mills MDF: 300 th. m ³ PB: 260 th. m ³	1 Sawmill: 318 th. m ³ 1 Rem. Facility
	110 th. Ha ⁽¹⁾		4 Mills MDF: 1,520 th. m ³ PB: 690 th. m ³	
	83 th. Ha ^{(1) (2)}	1 Mill 710 th. t ⁽²⁾		
			8 Mills MDF: 1,065 th. m³ PB: 1,680 th. m³	
			2 Mills MDF: 250 th. m³ PB: 315 th. m³	
			10 Mills ⁽³⁾⁽⁴⁾ PB: 1,201 th. m ³ MDF: 736 th. m ³ OSB: 230 th. m ³	1 Sawmill ⁽³⁾ : 35 th. m ³
Total	1.0 million ha	4.0 million t	9.1 million m ³	3.7 million m ³

Complementary energy operations

10 Power Plants 606 MW Surplus: 219 MW

2 Power Plants 82 MW Surplus: 8 MW



1 Power Plant 91 MW ⁽²⁾ Surplus: 50 MW







779 MW

(5) Considers 2 plywood mills.





As of December 2020

⁽¹⁾ Considers hectares planted mainly with eucalyptus (globulus, nitens), pine (radiata, taeda, elliottii) and others.

⁽²⁾Considers 50% of Montes del Plata

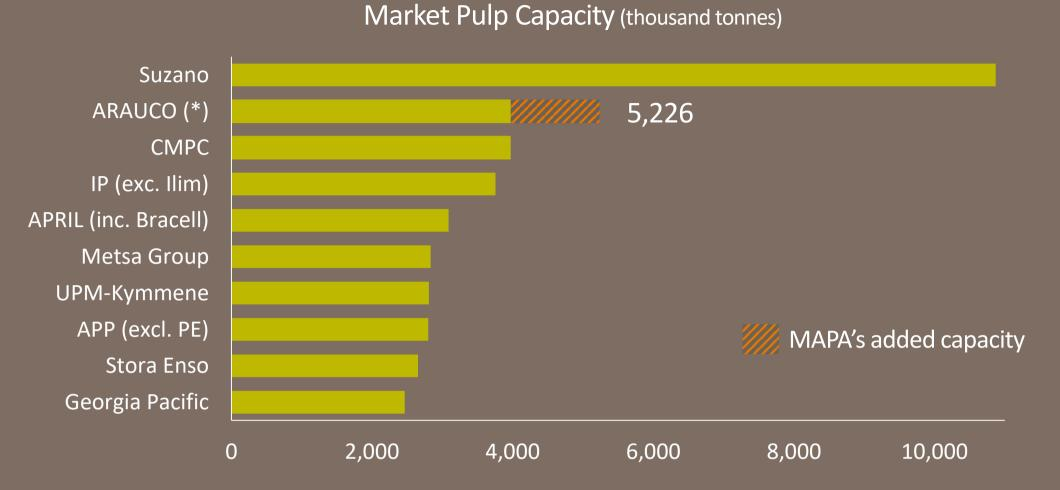
⁽³⁾ Considers 50% of Sonae Arauco

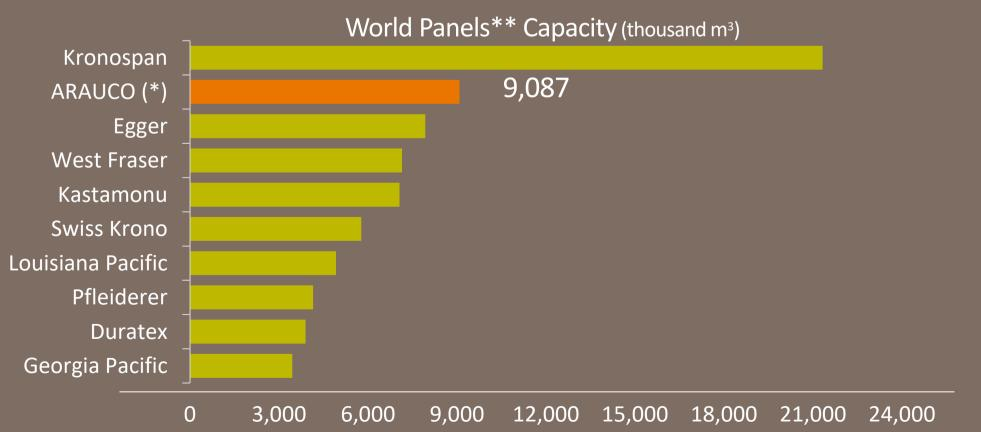
⁽⁴⁾ One PB mill in South Africa is currently shut down

WE ARE A MAIN PLAYER IN THE GLOBAL MARKET

In market pulp capacity in the world

In Panels capacity in the world





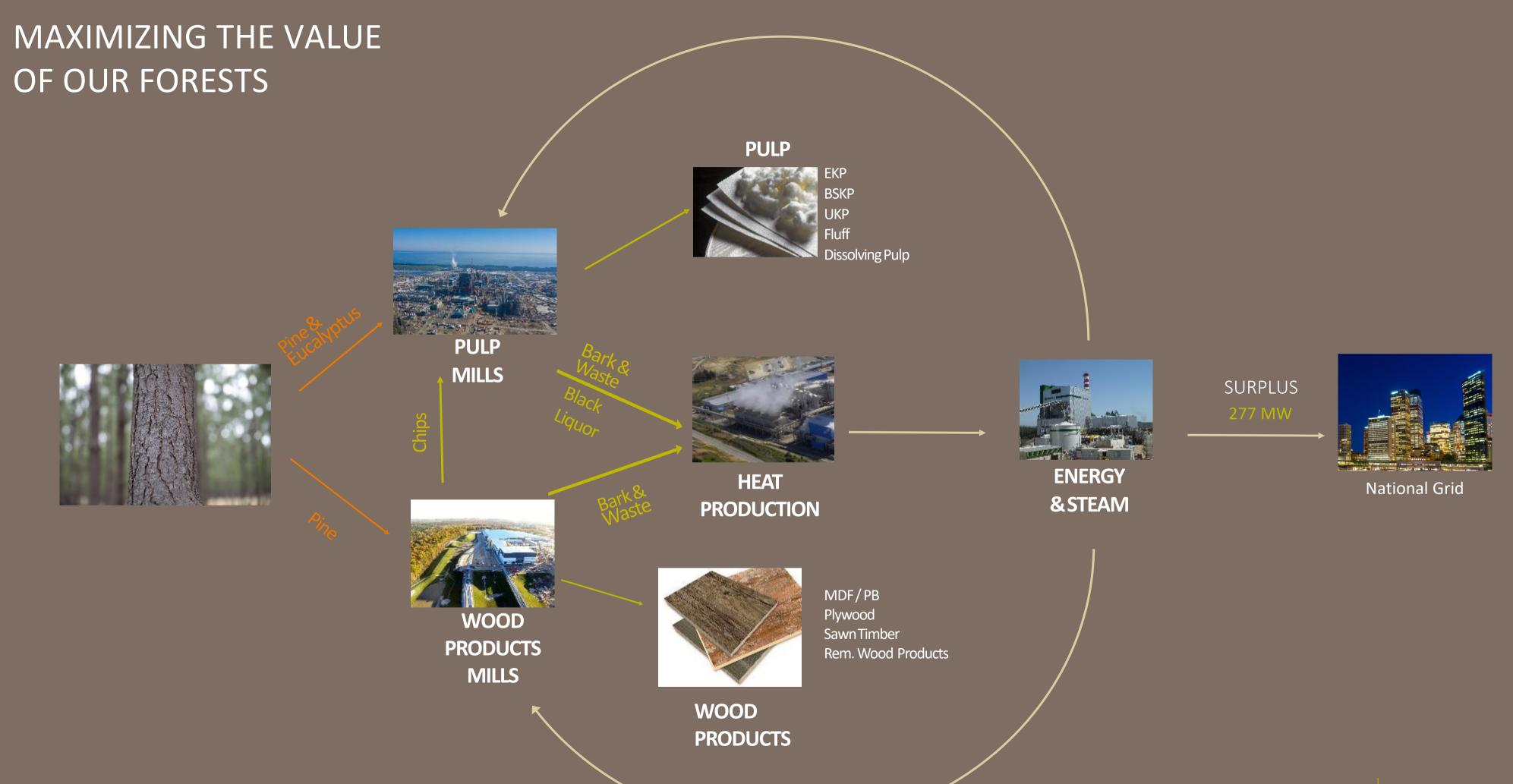
World market pulp and panel competitors capacity as of December 2020



^{*}Arauco capacity includes 50% of Montes del Plata, 50% Sonae Arauco, and MAPA Project, as of December 2020

^{**}Panels refers to Composite Panels, which corresponds to MDF, PB and OSB.


Source: Hawkins Wright, Public fillings, Arauco estimations and Company information and fillings





BUSINESS SEGMENTS











PULP BUSINESS

Pulp Sales MUS\$2,027

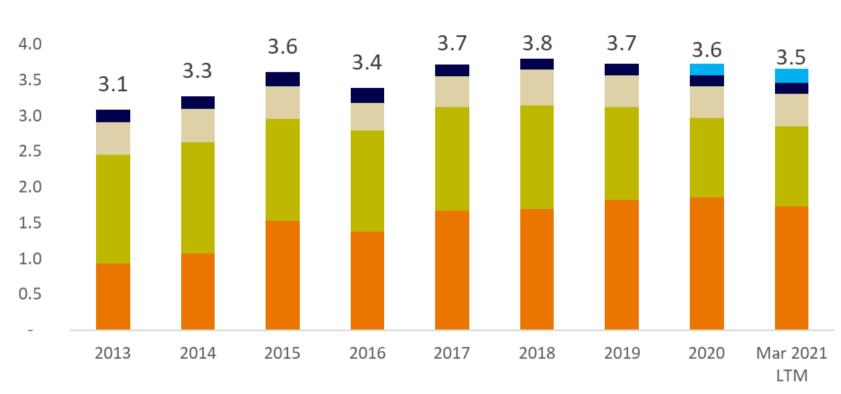
Does not include energy sales
As of March 2021 LTM



- (1) Eucalyptus Kraft Pulp
- (2) Bleached Softwood Kraft Pulp
- (3) Unbleached Kraft Pulp
- (4) Dissolving Pulp

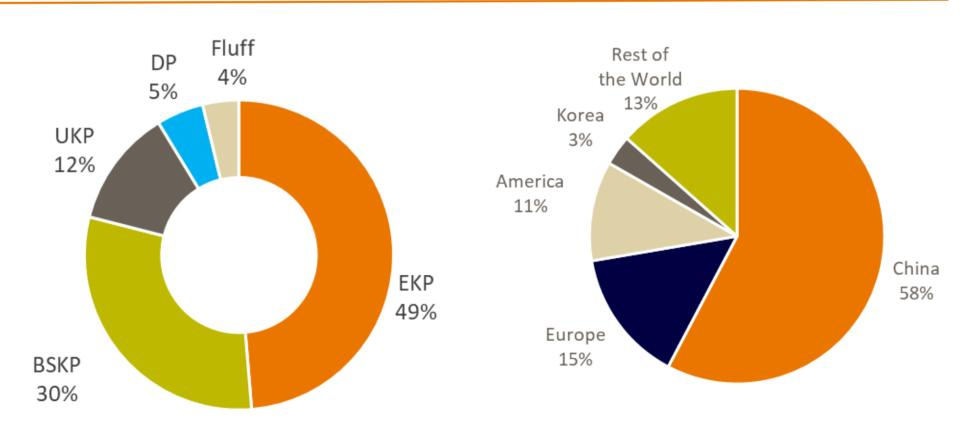
Production





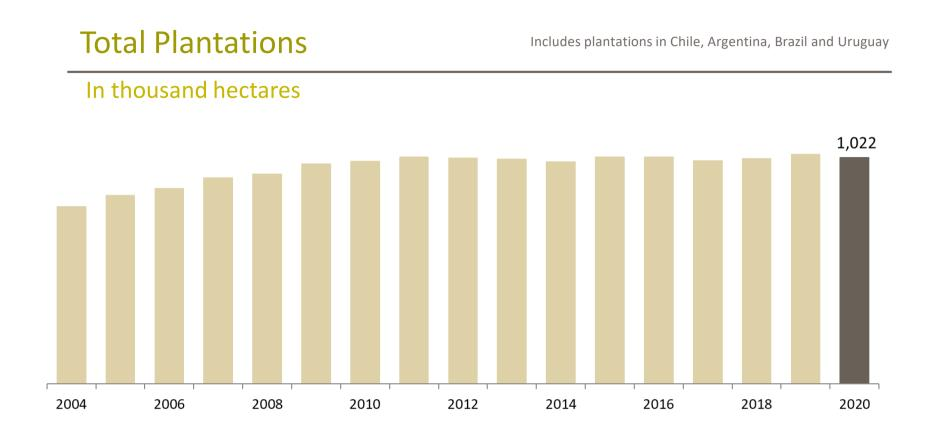
■ EKP ■ BSKP ■ UKP ■ Fluff ■ DP



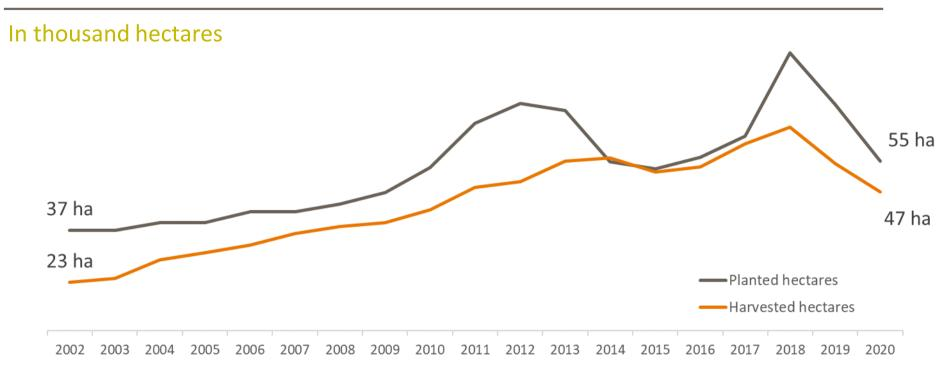




PULP BUSINESS – FORESTRY OPERATIONS



Planting and harvesting



1.7 million (*)

hectares owned



ricctares owned

1.0 million

hectares planted



643 th. of Pine

356 th. of Euca **22 th**. Others



Hectares Planted Pine: **52 th.** Euca: **58 th.** Others: 0.4 th. 110 th. Euca: **82 th.** 0.2 th. Pine: Others: 0.4 th. 499 th. Pine: 197 th. 83 th. Euca: 92 th. Others: 2 th. Euca: 19 th.

Others: 20 th.

131 th.

698 th.

Environmental Certifications

Our forests plantations have international certification in Forestry Management and Chain of Custody

For detailed information about each certification, you can visit our web site www.arauco.com



PULP BUSINESS – FORESTRY OPERATIONS

Bioforest research and development

Bioforest was formed in 1990 by Arauco and one of the achievements has been the increase in the plantation yields by 40%

Highly trained researchers

work in order to develop and apply the best technologies, maximizing the forestry and industrial resources.





- Bioforest has a wide participation in local and international organizations that are leaders in the forestry-industrial scientific knowledge
- In addition, Bioforest aims to fulfill the environmental objectives for the protection and conservation of biodiversity present in our native forests

PULP BUSINESS OUR MILLS

in thousand tonnes

As of December 2020

LICANCEL

160 UKP

CONSTITUCION

355 UKP

MAPA PROJECT (2021) **NEW LINE 3** 1,560 EKP

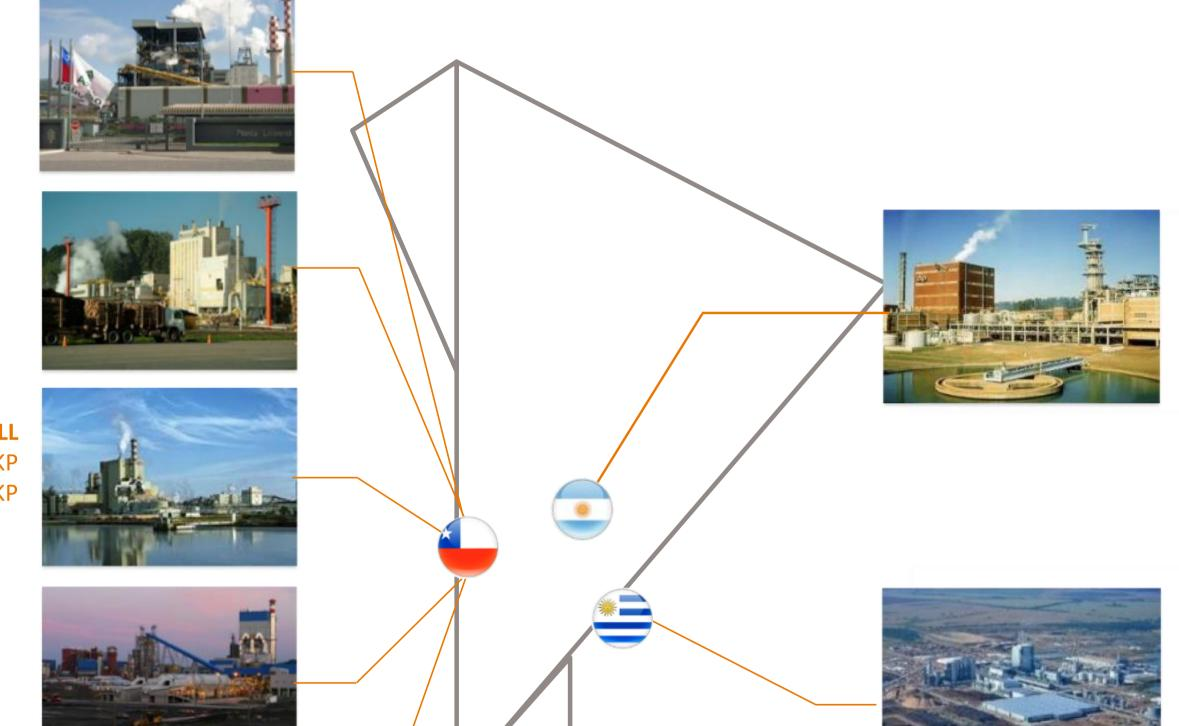
Line 1 will be shut down upon completion.

ARAUCO MILL LINE 1: 290 EKP **LINE 2:** 510 BSKP

NUEVA ALDEA 520 EKP

520 BSKP

VALDIVIA 550 EKP, or DP Swing mill



ALTO PARANA 350 BSKP & Fluff Swing mill



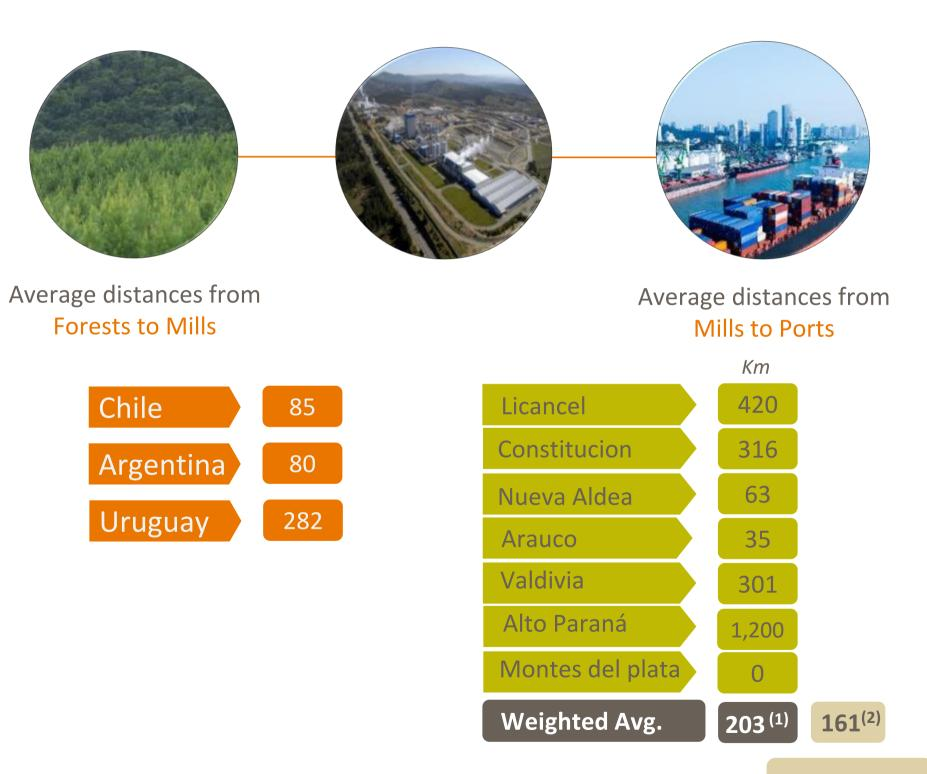
MONTES DEL PLATA 1,414 EKP Arauco owns 50%





PULP BUSINESSCOMPETITIVE ADVANTAGES

1. Logistic Efficiency

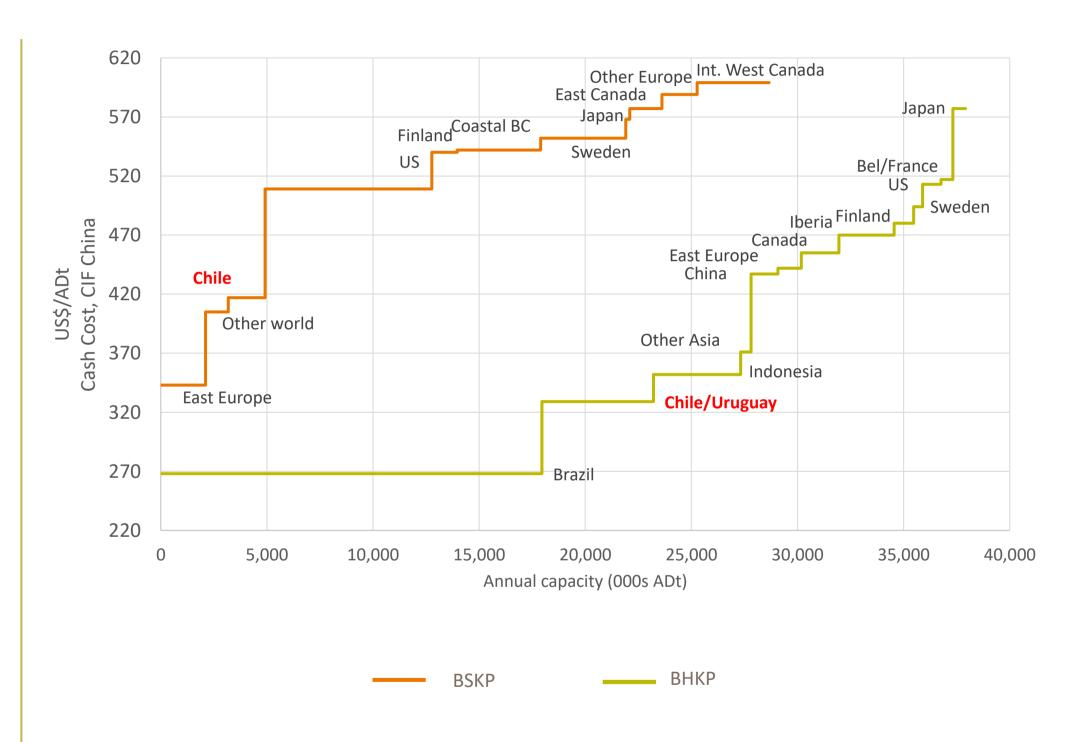


with MAPA

Source: ARAUCO, as of December 2020

- (1) Calculated using sales volume for 2020
- (2) Calculated including sales volume from ARAUCO's Line 3 expected capacity and assuming Line 1's shutdown

2. Cost Advantages

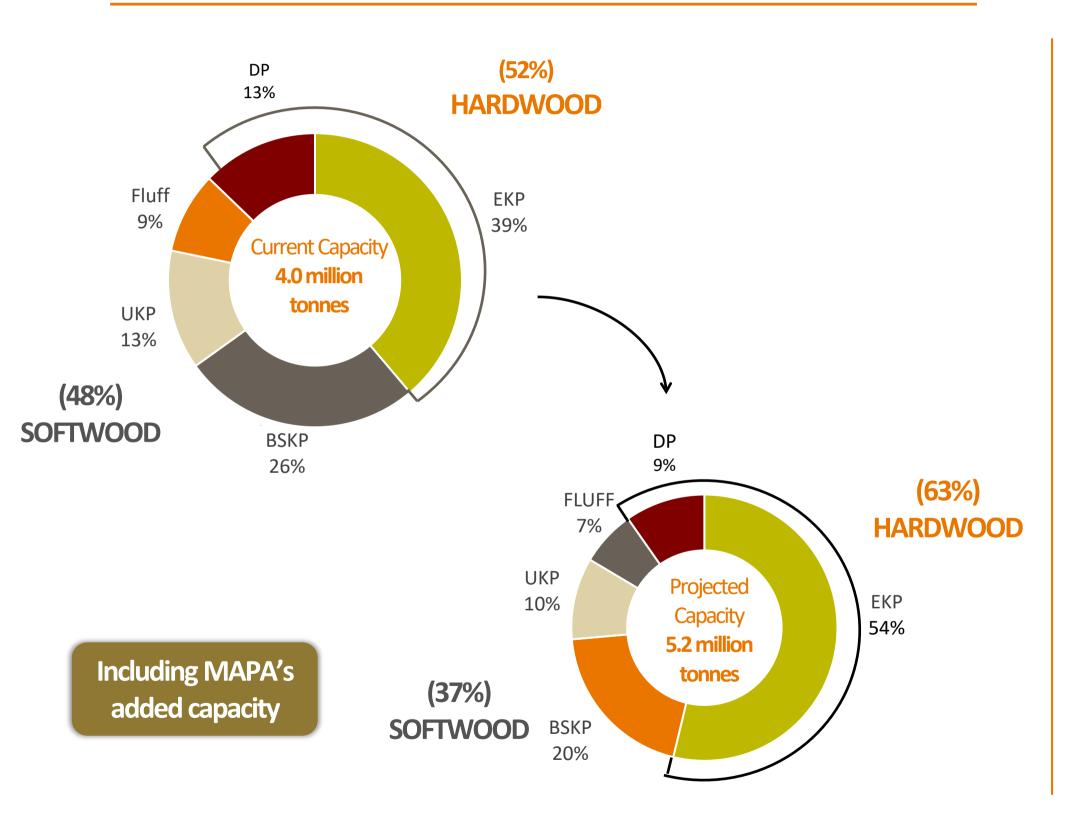


Source: Hawkins Wright, as of December 2020 Other world includes Argentina, China and Oceania.

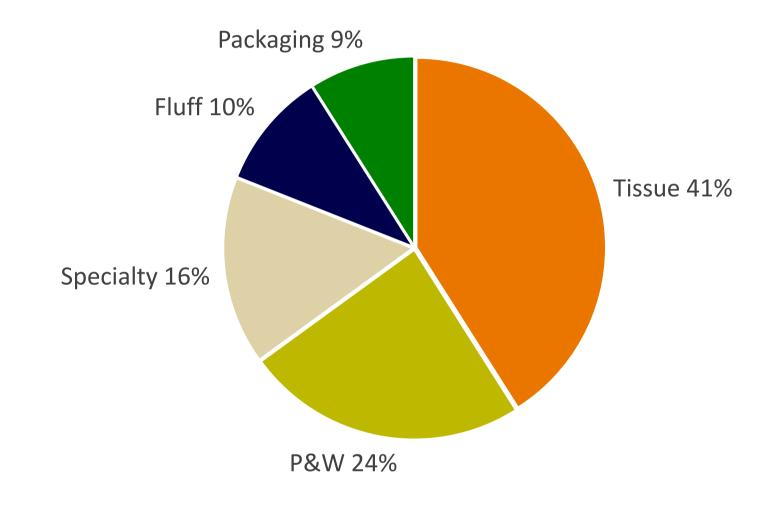


PULP BUSINESS COMPETITIVE ADVANTAGES

3. Product Diversification



BCP shipment by end-use, 2021 estimate (2)



(2) Source: Hawkins Wright, as of December 2020

BCP: Bleached Chemical Pulp, which includes all bleached kraft pulp (and not unbleached) and sulphite pulp

Source: ARAUCO, as of December 2020

(1)Dissolving Pulp

The Valdivia mill will keep the ability to switch from producing dissolving pulp to paper grade (EKP).



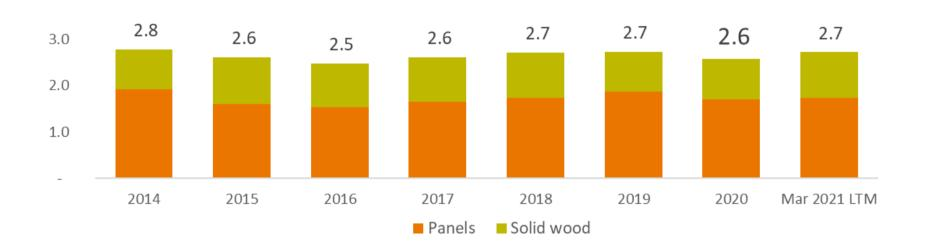
WOOD PRODUCTS BUSINESS

Revenues MUS\$2,732

Does not include energy sales
As of March 2021 LTM

Sales evolution

US\$ billion



Subdivisions

PANELS









SOLID WOOD





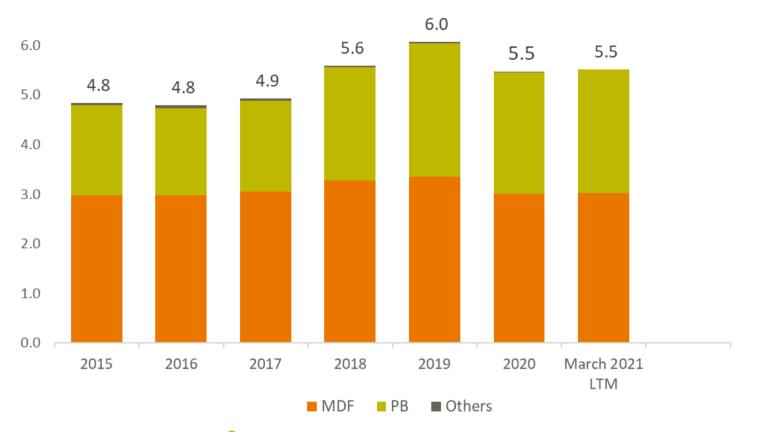
WOOD PRODUCTS BUSINESS: PANELS

Panels Sales MUS\$1,727

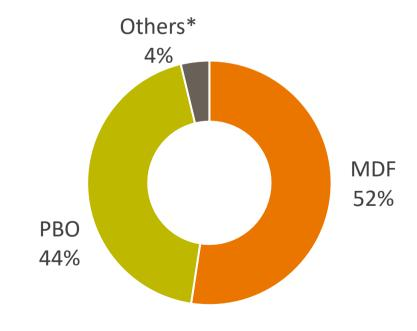
Does not include energy sales
As of March 2021 LTM

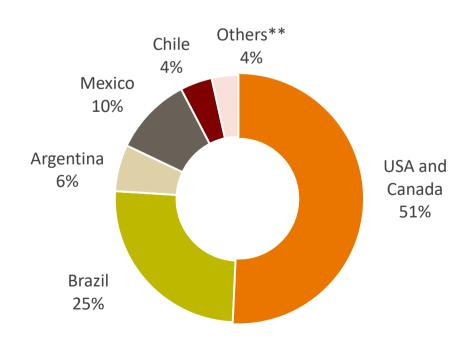
Production

million m³



Sales volume: 5.7 million m³





As of March 2021 LTM

Does not include Sonae Arauco volumes

*OSB, HB, Retail and Composite panels

** EMEA, Asia, Oceania and Rest of Latam





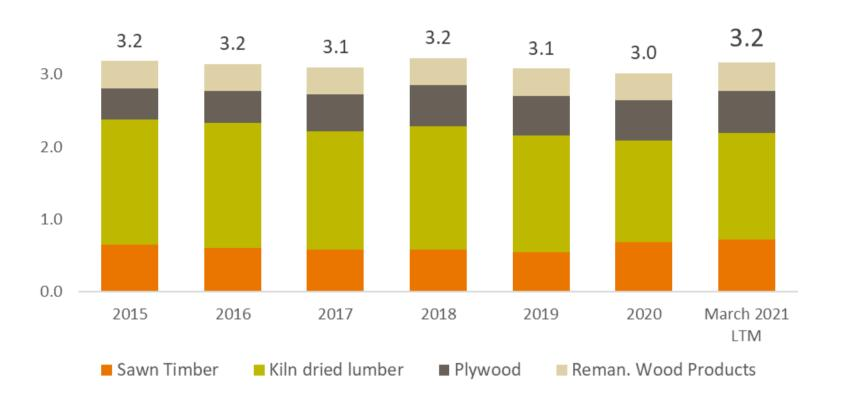
WOOD PRODUCTS BUSINESS: **SOLID WOOD**

Solid Wood Sales MUS\$1,005

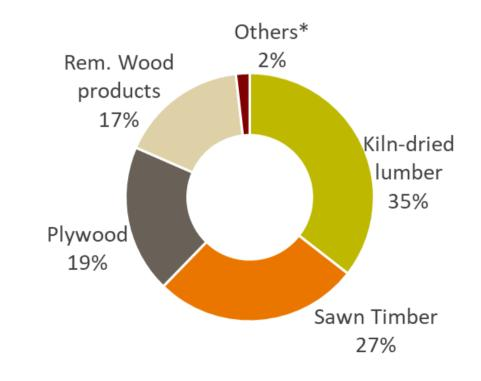
Does not include energy sales
As of March 2021 LTM

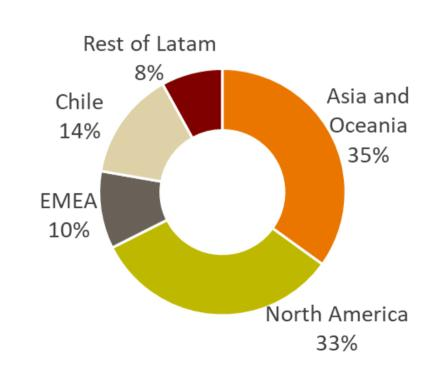
Production

million m³



Sales volume: 2.9 million m³





As of March 2021 LTM

Does not include Sonae Arauco volumes

* Pallets





ENERGY COMPLEMENTARY OPERATIONS

Revenues MUS\$65

As of March 2021 LTM

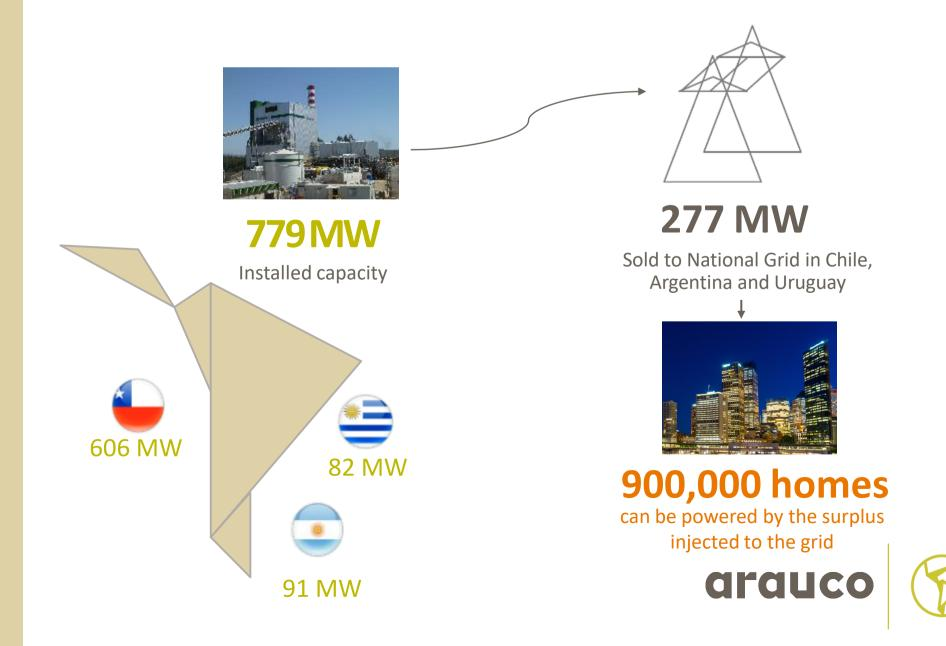
Highlights

Arauco generates renewable energy from forestry biomass and uses it in the production processes.

In Chile, Argentina and Uruguay, we are self-sufficient in net electricity consumption and we sell the surplus to the local grid.

5 cogeneration plants in Chile and 1 plant in Uruguay are registered under the Kyoto Protocol Clean Development Mechanism (CDM).

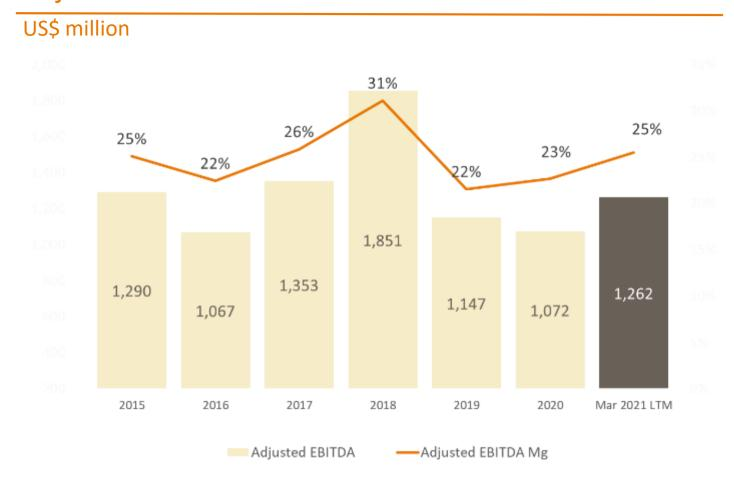
We expect MAPA will generate an additional surplus of 142MW available for the national grid.





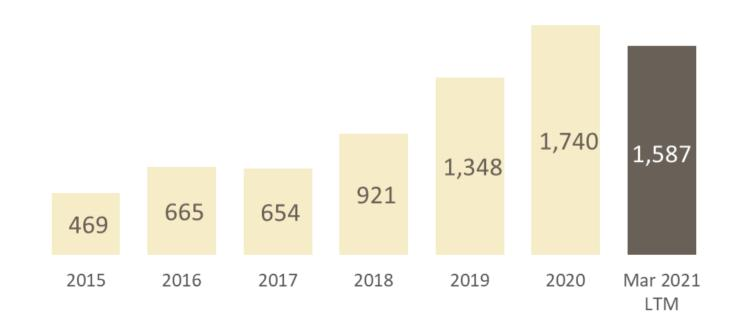
MAIN FIGURES

Adjusted **EBITDA**



CAPEX

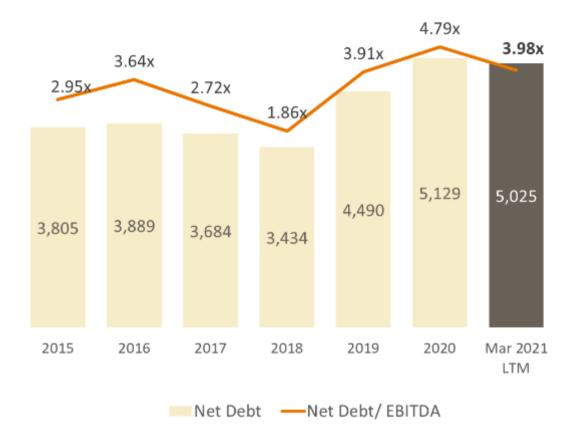
US\$ million



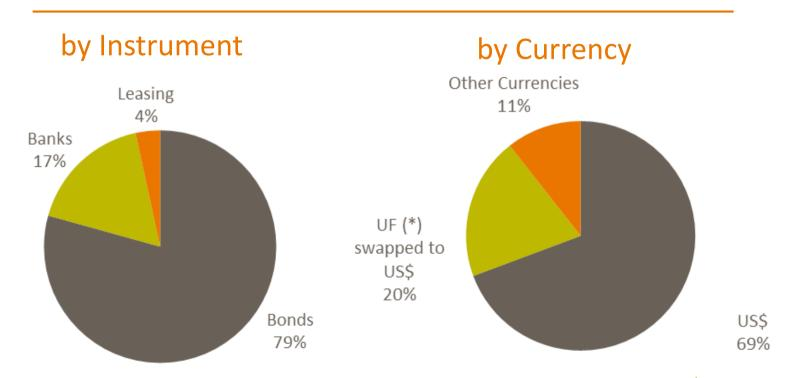
As of March 2021 (*) UF or "Unidad de Fomento" is a Chilean inflation-indexed currency

Net Debt

US\$ million



Debt Breakdown









MAPA NEW PULP LINE AT ARAUCO MILL & COGENERATION PLANT

Modernization and Expansion of the Arauco Mill (MAPA) consists in the construction of a third pulp line of 1.56 million tonnes of short fiber production capacity.



The investment for this project is approximately **US\$ 2,350 million**.

The Project also considers the shut down of Arauco's line 1 of **290 th. tonnes** of short fiber pulp once the new line (line 3) is operating, and the construction of a cogeneration plant that we expect will generate a surplus of 142 MW to be made available for the national grid.



It is expected that the new line will start its operations during the fourth quarter of 2021, increasing ARAUCO's total pulp production capacity to more than **5 million tonnes**.

MAPA PROJECT TIMELINE



July 2018

The Board of Directors approved the MAPA Project.

February 2019

Earth-moving works start.



May 2019

Contracts awarded for construction companies, totaling approximately US\$ 680 million.



End of July 2021:

86% progress

Main equipment and parts on-site and construction continues.

April 2011

Arauco's first environmental studies for MAPA Project.

October 2018

Arauco signed main equipment contracts with Andritz and Valmet



April 2019

On April 1st, 2019, Arauco signed an ECA* agreement for a total of Eur 555 million. This financing is mainly associated with the suppliers contracts signed on October 2018.

2021

The new Line 3 is expected to start operating during the fourth quarter 2021, while Line 1 is shutdown.





SUSTAINABILITY












SUSTAINABILITY STRATEGY

Combining science, innovation and technology with the goal of unlocking the full potential of our plantations.

Developing high standard, quality-oriented products that always aim to be the superior choice for our customers.



Responsibly managing our operations using best-in-class environmental practices and promoting the safety of ARAUCO's workers.



Being a virtuous actor in the areas where we maintain operations to become an active agent for their social and economic development.



Towards a Bioeconomy

With products that come from responsible management of natural and renewable resources

IN FACING THE
CHALLENGES FOR
A MORE
SUSTAINABLE
WORLD, WE ARE
NOT NEUTRAL

ARAUCO, THE WORLD'S FIRST CARBON NEUTRAL FORESTRY COMPANY



SUSTAINABILITY STRATEGY



THE WORLD'S FIRST CARBON **NEUTRAL FORESTRY** COMPANY

Around

US\$15 million

Invested yearly on community programs

In alignment with the UN




















We maintain and protect more than,

132

Th. Hectares in Areas of **High Conservation** Value



Educational Foundation with more than

545 Schools supported





Source: ARAUCO Sustainability Report

Health & Safety Comittees

