## **PRODUCT CATALOG**





#### **Premium Millwork Products**

TruChoice moulding are the right choice for every building professional. With thousands of patterns and profiles, including jambs and edge-glued boards- TruChoice moulding are precision-milled for consistent high-quality results and exceptional on the job performance.





## Growing the future means being a global leader in the development of sustainable products.

For more than 45 years, ARAUCO has been driven forward by its vision of being a global leader in sustainable forest products. During this time, we have evolved into one of the major forestry companies in the world, not only for the size and health of our plantation forests, the quality of our products, and superior customer service, but for our technical innovation, environmental responsibility and social commitment as well.

#### **ARAUCO's Sustainable Practices**

- ARAUCO products come from certified, sustainably managed plantation forests.
- ARAUCO makes full and responsible use of available forest resources and does not use any native forests or genetically modified trees.
- · Verified legal origin.
- Respect for the rights of indigenaous peoples.
- USDA Lacey Act compliant.
- Mills powered by carbon neutral, biomass-generated green power.





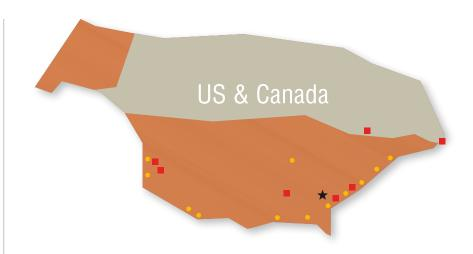
#### ARAUCO North America

ARAUCO combines leading-edge, precision manufacturing with responsive customer service in order to provide the North American market with sustainable forest product solutions.

ARAUCO offers unparalleled access to sustainably produced premium plywood, medium-density fiberboard, high-density fiberboard, particleboard, hardboard, millwork, and lumber.

ARAUCO North America imports ARAUCO products through 12 major ports of entry, and ships to more than 2,800 locations across the continent.

In addition to imported products ARAUCO North America manufactures composite panels in eight mills located across the U.S. and Canada.



#### **North American Headquarters**

#### ★ Atlanta

#### Domestic Mills

- St. Stephens (New Brunswick, Canada)
- Sault St. Marie (Ontario, Canada)
- Bennettsville (South Carolina)
- Moncure (North Carolina)
- Albany (Oregon)
- Eugene (Oregon)
- Malvern (Arkansas)

#### Ports of Entry

- Seattle (Washington)
- Portland (Oregon)
- Oakland (California)
- Long Beach (California)
- Houston (Texas)
- New Orleans (Louisiana)
- Newark (New Jersey)
- Baltimore (Maryland)
- Norfolk (Virginia)
- Charleston (South Carolina)
- Jacksonville (Florida)
- Chicago (Illinois)



## Quality, Selection and Sustainability



TruChoice moulding are the right choice for every building professional. With thousands of patterns and profiles, including jambs and edge-glued boards - TruChoice moulding are precision-milled for consistent high-quality results and exceptional on the job performance.

#### **Versatility**

TruChoice Moulding offers the industry's broadest & deepest selection in millwork, including ultralight MDF moulding, solid and finger-joint moulding, jambs, frames and edge-glued boards. TruChoice also offers a variety of time-saving treated moulding products which are moisture, termite and fungal-decay resistant, and can be used in exterior applications.

No matter what the profile calls for, from modern to classical, TruChoice Moulding offers designers and contractors a vast palette to choose from. More than 4,000 TruChoice Moulding products across all architectural styles mean the right new or replacement product is available.

## **Exceptional** on the job Performance


TruChoice provides users with top industry leading quality and on-the-job performance. All TruChoice manufacturing facilities follow the same standardization procedures and use ARAUCO's own Radiata Pine resulting in excellent appearance and workability. This helps contractors reduce installation time, eliminate product surprises, satisfy homeowners and dramatically reduce callbacks.

Made exclusively from Radiata Pine grown in ARAUCO's sustainably managed plantation forests TruChoice products maintain a lightweight feel and consistent color for predictable performance and better installation outcomes. Also, using a double coated primer TruChoice primed products arrive with a smooth surface and ready to finish.

#### **Consistent results**

With more than 20 years of experience in millwork production TruChoice mills are continuously using the most recent technology ensuring precise and consistent profile appearance. The single-source manufacturing ensures predictable profile production and product consistency while the substrate composition supports better installation outcomes requiring less repairs and more durability.

TruChoice MDF moulding are precision engineered to the highest market standards using Radiata Pine fiber and ISO9001- certified manufacturing which generates a better substrate for less equipment wear and tear.






<b>LWM-633</b> 7/16 x 3 1/4
<b>WM-663</b> 9/16 x 3 1/4
<b>WM-753</b> 9/16 x 3 1/4
<b>8-CBFJ</b> 9/16 x 3 1/4
<b>WM-713</b> 9/16 x 3 1/4
<b>221-A</b> 9/16 x 3 1/4
<b>WM-623</b> 9/16 x 3 1/4



WM-662
9/16 x 3 1/2
WM-622
9/16 x 3 1/2
17-MP663
9/16 x 4 1/4
<b>P-808</b> 9/16 x 4 1/4
9/10 X 4 1/4
16-2808
9/16 x 4 1/4
WM-750
9/16 x 4 1/4
WM-660
9/16 x 4 1/4
WM-620
9/16 x 4 1/4

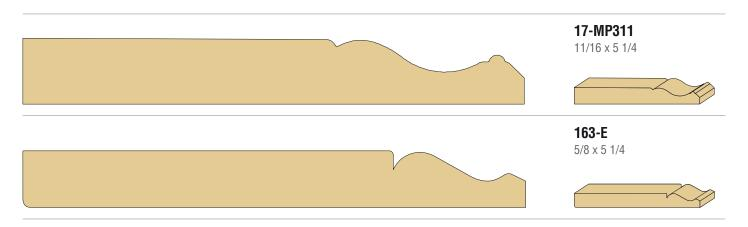




## Base

Applied where floor & walls meet, forming a visual foundation. Protects walls from kicks, bumps, furniture, etc.

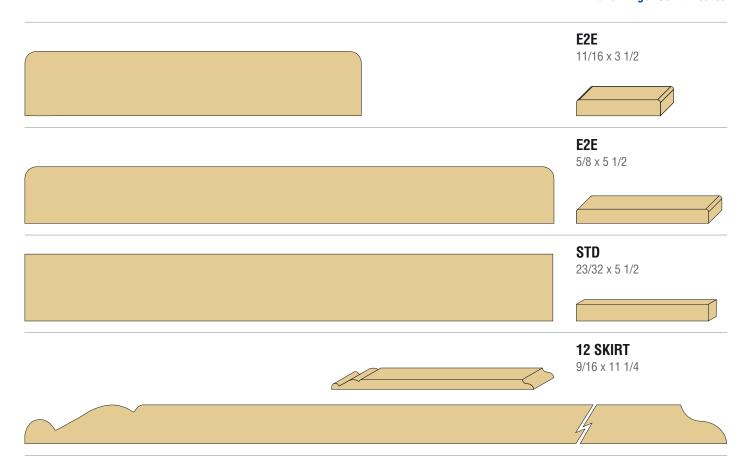








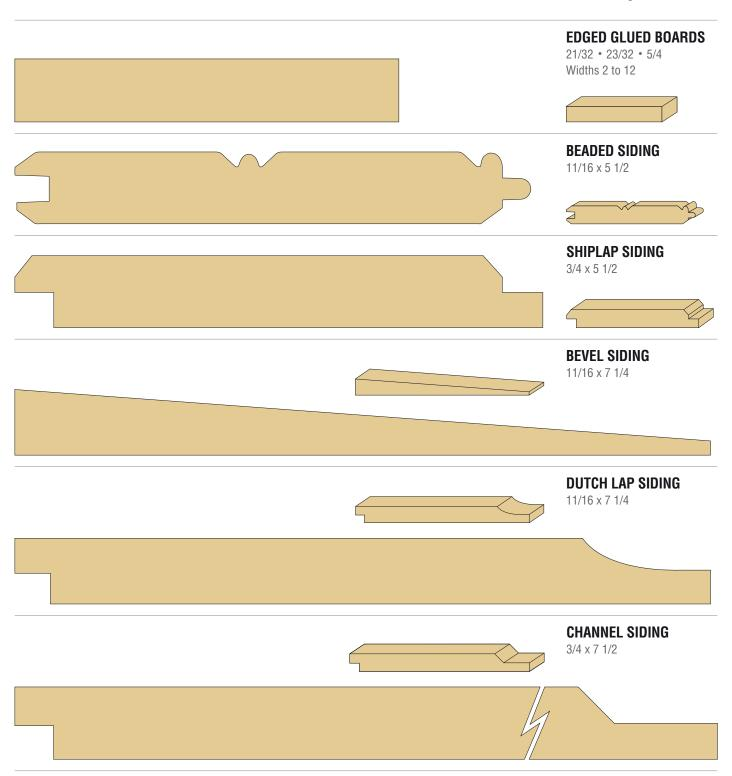
### Available in Finger-Joint, MDF and Finger-Joint Treated







Available in Finger-Joint, MDF and Finger-Joint Treated





<b>WM-316</b> 11/16 x 2 1/4
<b>WM-324</b> 11/16 x 2 1/4
<b>WM-327</b> 11/16 x 2 1/4
<b>WM-366</b> 11/16 x 2 1/4
<b>WM-442</b> 11/16 x 2 1/4
<b>WM-356</b> 11/16 x 2 1/4
<b>WM-376</b> 11/16 x 2 1/4



<b>21-366</b> 5/8 x 2 1/4
<b>WM-472</b> 9/16 x 2 1/2
<b>WM-315</b> 11/16 x 2 1/2
<b>WM-361</b> 11/16 x 2 1/2
<b>WM-351</b> 11/16 x 2 1/2
<b>P-380</b> 11/16 x 2 3/4
<b>LWM-444</b> 11/16 x 3 1/4

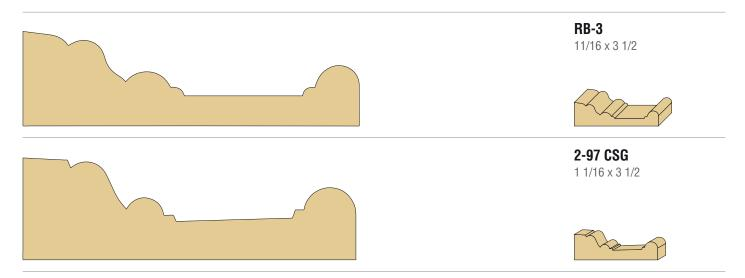


<b>12-L444</b> 11/16 x 3 1/4
<b>WM-445</b> 11/16 x 3 1/4
<b>16-96</b> 1 1/16 x 3 1/2
<b>16-WC1</b> 1 1/16 x 3 7/16
<b>GP GM-650</b> 11/16 x 3 7/16
<b>WM-444</b> 11/16 x 3 1/2

# Casing

Used to trim inside and outside door & window openings.








## Chair Rail

Interior moulding applied about one third up from the floor paralleling Base moulding and encircling the room.



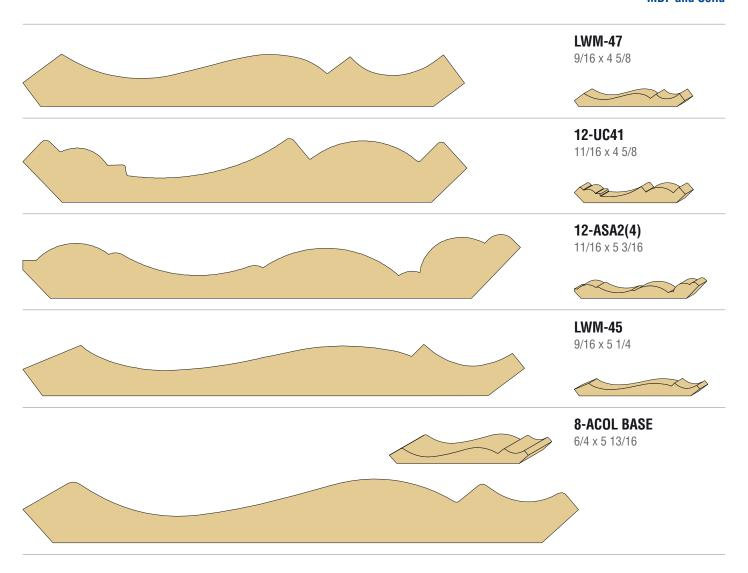






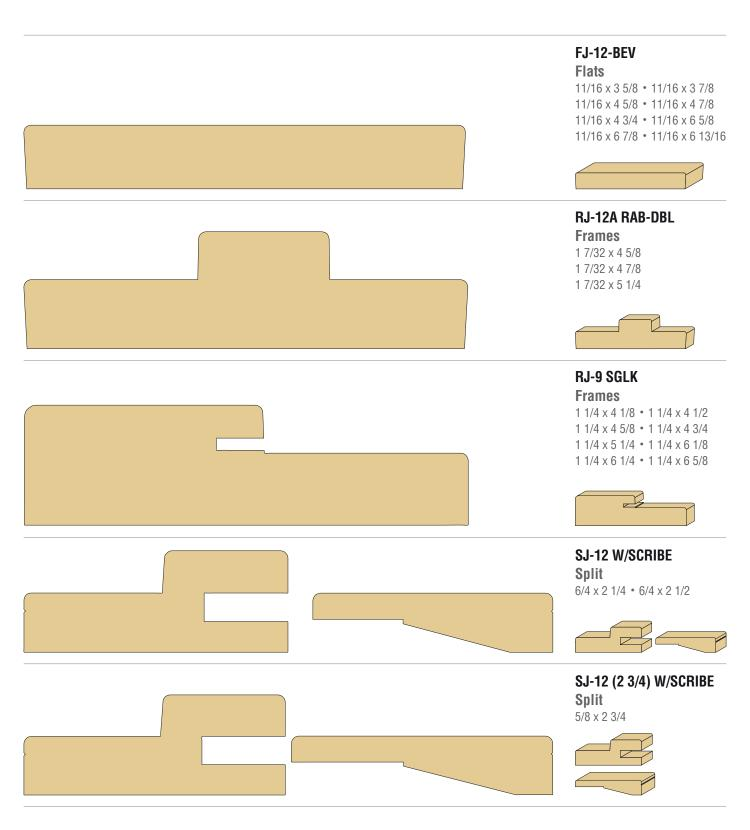
<b>WM-75</b> 9/16 x 1 5/8
<b>WM-53</b> 9/16 x 2 5/8
<b>WM-52</b> 9/16 x 2 3/4
<b>LWM-51</b> 9/16 x 3 1/4
<b>LWM-49</b> 9/16 x 3 5/8
<b>LWM-48</b> 9/16 x 4 1/4
<b>41</b> 5/8 × 4 5/8







#### **Wide Variety of Finishes**



# Miscellaneous

Wide variety made of high-quality Radiata Pine.



Available in Primed and Unprimed

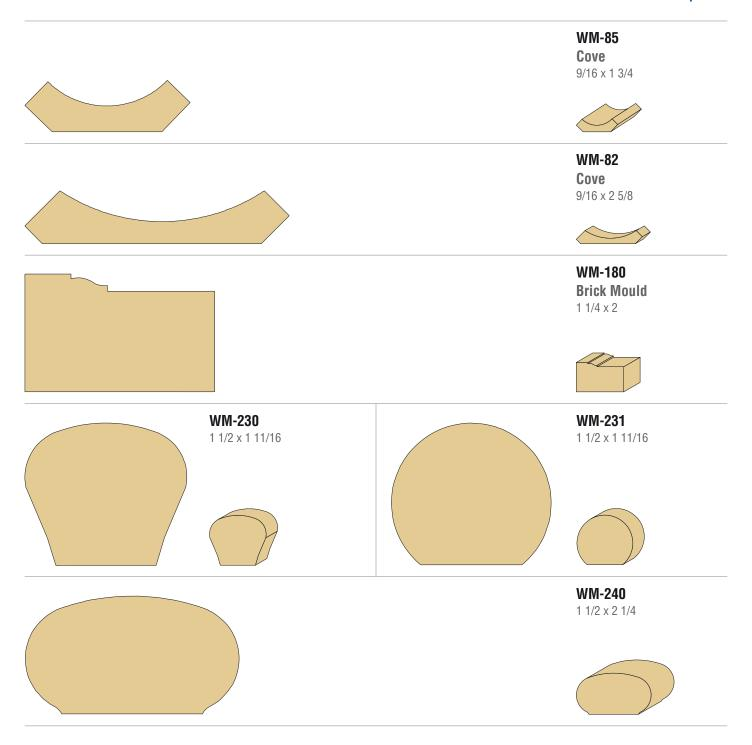
WM-129	WM-126
Base Shoes	Base Shoes
7/16 x 11/16	1/2 x 3/4
WM-106	WM-100
Quarter Rounds	Cove
11/16 x 11/16	11/16 x 11/16
11/10 X 11/10	11/10 X 11/10
_	
WM-105	WM-887
Quarter Rounds	Door Stop
3/4 x 3/4	3/8 x 1 1/4
WM-947	947
Door Stop	Stop
3/8 x 1 1/4	7/16 x 1 1/4
93686	WM-936
Stop	Door Stop
7/16 x 1 3/8	7/16 x 1 3/8
WM-163	WM-205
Base Caps	Corner Guards
11/16 x 1 3/8	1 1/8 x 1 1/8

## Miscellaneous

Wide variety made of high-quality Radiata Pine.



#### Available in Primed and Unprimed



## Miscellaneous

Wide variety made of high-quality Radiata Pine.



Available in Primed and Unprimed

**WM-1021 Window Stool**11/16 x 5 1/4

11/16 x 7 1/4











#### **NORTH AMERICA**

For more information visit:

#### www. truchoice moulding. com

#### **ARAUCO**

5901 Peachtree Dunwoody Rd. NE Suite 500 Atlanta, GA 30328 Phone: 770-350-1645 marketing@arauco-na.com www.arauco-na.com



